

Monument Re Limited Annual Report

For the year ended 31st December 2020





Contents

Strategic Report	<u>2</u>
Introduction	2
Chairman's Report	<u>5</u>
Chief Executive Officer's Report	<u>6</u>
Key Financial Data	7
Capital Management	<u>8</u>
Risk Management	<u>10</u>
Corporate Governance	<u>13</u>
Directors and Officers	<u>13</u>
Corporate Governance Structure	<u>19</u>
Directors' Report	<u>21</u>
Consolidated Financial Statements	<u>24</u>
Statement of Directors' Responsibilities	<u>24</u>
Independent Auditor's Report to the Board of Directors and Shareholders	<u>25</u>
Monument Re Limited Consolidated Financial Statements	<u>28</u>
Statement of Accounting Policies	36
Notes to the Consolidated Financial Statements	46

ᢀ

Strategic Report

Introduction

Monument Re Limited ("Monument Re" or "the Company") is a Bermuda based reinsurance company established to provide solutions for asset intensive portfolios through reinsurance or acquisition. In executing this dual insurance and reinsurance strategy, the Company looks to assume asset based risks within its risk appetite, and efficiently operate these businesses or portfolios. The focus includes two principal areas, namely:

- Acquisition of portfolios or direct insurers, primarily those in run-off and targeting mainly annuity, guaranteed savings or linked products; and
- Reinsurance of long-dated, asset intensive liabilities, typically with guarantees.

Monument Re is a Class E reinsurer and holding company of other insurance entities. It is subject to Group Supervision under the Bermuda Monetary Authority through Solvency II Equivalence attained on a permanent basis from the European Insurance and Occupational Pensions Authority.

Monument Re has an established track-record of acquiring life insurance portfolios across Europe. Since incorporation, the following transactions have been signed as detailed below.

2020 and 2021 transactions signed as at the date of issue of these financial statements:

- On 1st April 2021, the Company completed the acquisition of a classical life retail insurance book from Allianz Benelux (Belgium).
- On 26th February 2021, the Company signed an agreement to acquire the closed-block portfolio of variable annuities from Athora Ireland plc, a wholly-owned subsidiary of Athora Holding Ltd. This transaction remains subject to customary closing conditions, including receipt of regulatory approval.
- On 16th February 2021, following receipt of regulatory approval, the Company completed the
 acquisition of the Charles Taylor Group's Isle of Man life and investment operations, which
 include LCL International Life Assurance Company Limited (subsequently renamed Monument
 International Life Assurance Company Limited) and represents the core life insurance entity in
 the Isle of Man.
- Effective 30th November 2020, following receipt of regulatory approval, Monument Re completed the acquisition of a portfolio of unit-linked international portfolio bond policies from Zurich Life Assurance plc. In accordance with the approval of the Irish High Court, the portfolio was transferred, as of 30th November 2020, to Monument Life Insurance DAC ("MLIDAC") with unchanged terms and conditions for policyholders.
- On 4th June 2020, following receipt of regulatory approval, Monument Re completed the acquisition of Cattolica Life DAC (subsequently renamed Omega Life DAC) from Cattolica Assicurazioni. Cattolica Life portfolio consists of unit-linked savings products.
- On 27th May, 2020, following receipt of regulatory approval, Monument Re completed the acquisition of GreyCastle Holdings Ltd. (subsequently renamed Monument Holdings Limited) and its subsidiaries, GreyCastle Life Reinsurance (SAC) Ltd (subsequently renamed Monument Segregated Account Company Limited,"MSAC") and GreyCastle Services (subsequently renamed



Monument Re Services (UK) Ltd). MSAC is a life reinsurer domiciled in Bermuda focused on managing a portfolio of annuity and life risks.

Transactions signed in the previous years:

Counterparty	Target	Country	Completion
Societe Generale S.A.	Inora Life Designated Activity Company ("Inora"), unit-linked savings	Republic of Ireland	September 2019
Rothesay Life Plc ("Rothesay")	Annuity portfolio	United Kingdom	Reinsurance in-force deal in March 2019; portfolio transfer to MLIDAC in November 2020
Curalia OVV ("Curalia")	Closed book of life business	Belgium	December 2019
Storebrand Livsforsikring AS	Nordben Life and Pension Insurance Co Limited ("Nordben"), unit-linked and traditional savings	Guernsey	June 2019
Enstar Group Limited (Alpha Insurance S.A.; "Alpha")	A run-off portfolio of traditional life and credit life business	Belgium	May 2019
MetLife Europe Designated Activity Company ("MetLife")	A run-off portfolio of linked and traditional business	Republic of Ireland	April 2019 (transferred to MLIDAC)
Amerborgh Financial Services B.V.	Robein Leven N.V. ("Robein Leven"), traditional and unit-linked products	Netherlands	March 2019
Talanx AG	Aspecta Assurance International Luxembourg S.A., unit-linked savings	Luxembourg	October 2018 (renamed Monument Assurance Luxembourg S.A. ("MAL"))
Ethias S.A. ("Ethias")	FIRST A portfolio, traditional savings	Belgium	September 2018 (transferred to MLIDAC)
ABN AMRO Bank N.V.	ABN AMRO Life Capital Belgium N.V., traditional savings	Belgium	March 2018 (renamed Monument Assurance Belgium N.V. ("MAB"))

Introduction Cont'd



Counterparty	Target	Country	Completion
Enstar Group Limited	Laguna Life DAC, term life protection	Republic of Ireland	March 2017 (renamed Monument Life Insurance DAC,"MLIDAC")
Barclays Bank PLC	Barclays Insurance (Dublin) Designated Activity Company and Barclays Assurance (Dublin) Designated Activity Company, payment protection insurance ("PPI") and short- term income protection	Republic of Ireland	March 2017 (companies renamed Monument Assurance DAC ("MADAC") and Monument Insurance DAC ("MIDAC"), respectively); now in liquidation and renamed Monument Trinity B DAC and Monument Trinity A DAC respectively; PPI portfolio has transferred to Monument Life Insurance DAC



Chairman's Report

We are pleased to present the annual report of Monument Re.

Our fourth year of operation saw the global financial system facing a stress event unprecedented in modern times in the form of the Covid-19 pandemic. Monument Re took immediate steps to deploy its business continuity measures providing staff with the tools and facilities necessary to enable them to work from home, which most have continued to do for the last 12 months. Whilst not perfect (and we have been acutely aware that this has been far from ideal for many), members of staff have succeeded in keeping the business operations functioning without any notable interruption and the board would like to express its sincere appreciation of their remarkable efforts on behalf of the group and its customers.

The financial impact of the pandemic on Monument Re proved to be relatively benign on balance. Nevertheless, our reserving and capital buffers proved to be more than adequate to deal with the early and short-lived signs of stress.

In spite of the pandemic, 2020 saw a material step forward in terms of our financial and operational scale with several important transactions completed and the integration already well-advanced. Furthermore, the pipeline remains healthy with a number of transactions signed and announced and awaiting regulatory approval. The Company ended the year in a strong position financially, operationally and in terms of the experience and skill of its management team and it remains set to continue on its current growth trajectory.

The principal drivers supporting our dual reinsurance and insurance strategy not only remain valid, but appear to be gathering pace in our core markets, as insurers move on from the implementation of Solvency II and turn their focus to ensuring that return on capital by business line is meeting their target and areas of excessive operational distraction are addressed. Both of these tend to feature strongly for legacy business lines, which are the focus of Monument Re's business model, and we, in line with market commentators, expect to see a steady flow of new transaction opportunities in the years ahead in the developed European markets.

In the second quarter of 2020, we were pleased to complete the acquisition of GreyCastle, which was a significant milestone for the group, adding assets under management of over EUR 3 billion and significant pension annuity reinsurance liabilities from the UK and Ireland. Important transactions were also signed and announced in Belgium, Ireland and the Isle of Man. Monument Re's business model and the platform built to manage it have been designed and continue to evolve specifically to meet the needs of our target market. Together with our cohesive and dedicated management team, the Company is set to consummate key transactions in 2021 and beyond that will continue to deliver both further strategic and financial value.

On behalf of all members of the board, I would like to thank the management team and all staff in the Monument Re group for their achievements in spite of the exceptionally testing circumstances experienced over the course of 2020. We look forward to continued success in the year ahead.

Wh

Jonathan Yates



Chief Executive Officer's Report

2020 was an extraordinary year globally as well as for Monument Re. As a group we have navigated through the effects of the pandemic with minimal disruption to customer service or business continuity despite almost all staff working from home for much of the year. We remain alert as ever but also hopeful that government actions succeed in containing and ultimately eliminating the pandemic.

Biometric experience in 2020 was negatively impacted by worsening claims experience in the United Kingdom where we saw a marked rise in unemployment and disability related claims arising from our credit life book. The experience was however within our tolerances and the reserving levels adopted by Monument Life Insurance DAC in Ireland. The group saw some offset of these claims in annuity business so that in aggregate the diversification of risks in the group helped to insulate the Company. Investment markets rebounded in subsequent quarters after the impact of the pandemic reverberated across markets in the first quarter. This provided scope for prudent, selective and sustainable investment opportunities across Euro and Dollar fixed income markets particularly.

Whilst we observed the withdrawal of some transaction processes towards the end of the first quarter, we were able to maintain momentum on a number of deals resulting in the execution of four accretive transactions in the year with a number running into 2021.

The landmark acquisition of GreyCastle was executed and completed despite the prevailing volatile market conditions and was especially pleasing for Monument given the scale and excellent strategic match of the business. We subsequently acquired a portfolio from Allianz in Belgium, further strengthening our position as the leading consolidator in Belgium. The acquisition of LCL International Life Assurance Company and Isle of Man operations from the Charles Taylor Group established our base for integrated operations in the Crown Dependencies.

We continue to see meaningful opportunities across our target countries in the shorter-term. The longer-term outlook remains positive given continued low interest rates in Europe and sustained pressure on Solvency II capital margins for subscale portfolios in particular.

Our financial results for 2020 show operating profits of EUR 475.5 million. Solvency coverage remains very strong at 473% of Capital Requirements with Own Funds in excess of EUR 1 billion.

Since start-up and especially so in 2020, we have been able to recruit talented resource across the group, further strengthening our diverse capability at all levels. The delivery of these stellar results in the context of the pandemic is a significant testament to the dedication, commitment and talent of our team across all ten countries in the Monument Re group.

As a group, we continue to benefit very strongly from the invaluable support of our shareholders and capital providers. As we enter our fifth year of operation, I believe we are very well positioned to capitalise on further meaningful opportunities in the European life insurance space.

M. Maske

Manfred Maske



Key Financial Data

Directors monitor the progress of the Group, among other, by reference to the following key financial data:

	Year Ended 31 st December 2020 €'000	Year Ended 31 st December 2019 €'000
Gross written premium	101,168	521,139
Claims incurred, net of reinsurance	41,199	510,543
Profit on ordinary activities before tax	472,962	41,438
Enhanced Capital Requirement	232,371	58,566
Economic Balance Sheet Available Capital	1,099,618	277,451
Bermuda Economic Balance Sheet Solvency Coverage Ratio	473%	474%



Capital Management

Capital management and allocation is a key driver of the Group's success. Capital is a resource that supports the risk bearing capacity of the Company, forming a foundation for the Company's long-term viability and the trust of its customers. Effective Capital Management is a key element of the Group's strategy and ability to complete and acquire portfolios across different jurisdictions. The Group has a robust capital management policy, which governs the management of our capital resources to provide flexibility to execute new reinsurances and acquisitions, while maintaining financial strength ensuring policyholder and cedant security. An important element of this approach is to maintain financial flexibility by pooling capital at Monument Re, which brings diversification benefits as the business grows.

The primary objective of the Group is to ensure compliance with externally imposed capital requirements and to maintain appropriate capital ratios in order to protect the security of its stakeholders, including cedants and policyholders, while maintaining shareholder value.

As a Bermuda reinsurer, the Group's primary capital benchmark is to maintain sufficient Economic Balance Sheet ("EBS") Available Capital to meet, at all times, the Enhanced Solvency Capital Requirements ("ECR") adhering to EBS Framework.

The principles of capital management at Monument Re are:

Monument Re Capital Management principles

1) Target Setting

Sufficient capital levels set by the Board, so that the Group is able to withstand appropriate stress scenarios, as approved by the Board.

The current Target Capital level for Monument Re is to maintain Available Capital equivalent to 150% of the ECR

The Target Capital level for each subsidiary is approved by the relevant Board, taking into account local requirements

2) Monitoring

Capital levels shall be assessed regularly to ensure that they remain appropriate to support the Group's operations

Appropriate processes maintained to enable effective monitoring and reporting of capital positions across the Group including the impact of new transactions

3) Management

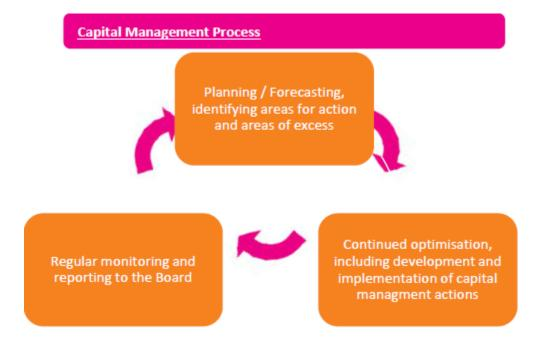
Actions

Activities undertaken to optimise the capital position of the company (and /or subsidiaries)

Actions continuously identified and executed, in order to optimize capital and remedy breaches of capital levels should a breach occur



The process followed for Capital Management is as follows:



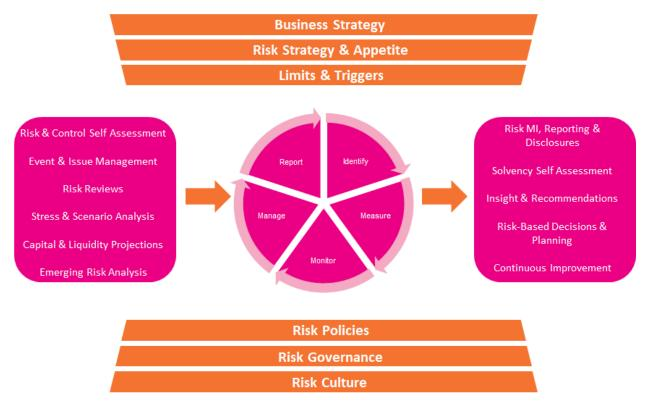
A capital management plan is prepared annually with the business planning period covering five years. This process culminates in an assessment of the capital necessary to maintain solvency at the threshold targeted by senior management and the firm's risk profile. This plan is reviewed and updated on a regular basis to reflect the actual performance of the business.



Risk Management

Monument Re has established and maintains a Risk Management Framework, which is depicted below:

Risk Management Framework



The framework is based on a sound risk culture, an effective system of governance with clear accountabilities, and a suite of supporting risk policies.

Monument Re is aligned to the "Three Lines of Defence" model for Enterprise Risk Management, which is widely adopted across the financial services industry, and allows for appropriate segregation of risk ownership, oversight and assurance responsibilities:

- 1st line of defence: individuals and committees with direct responsibility for the management, control and reporting of risk;
- 2nd line of defence: individual and committees with responsibility for the design, coordination, oversight of the effectiveness and integrity of Monument Re's risk management and internal control framework; and
- 3rd line of defence: individuals and committees providing independent assurance and challenge in respect of the effectiveness and integrity of the risk management framework.

The Board has established a Risk Committee to assist the Board by providing leadership, direction and oversight with regard to Monument Re's risk management framework, including risk appetite, limits, risk policies and risk reporting.

The risk strategy of the Group is aligned to the business strategy. Risk appetite statements express the Board's appetite across all categories of risk facing the business. Quantitative risk limits are set for key



risks, along with early warning thresholds, which support proactive risk management. Exposures relative to limits and triggers are regularly monitored and reported to the Board.

Principal Risks and Uncertainties

Risk	Description	Mitigating actions and controls
Market Risk	The risk of loss or other adverse impact on the Group arising from movements in markets (e.g. exchange rates, interest rates and inflation rates).	Investment policy and derivatives and hedging policy reviewed at least annually by the Board, including asset-liability management limits. Regular monitoring of exposures relative to market risk limits, supplemented by stress and scenario testing.
Insurance Risk	The risk of loss or other adverse impact on the Group arising from unexpected fluctuations in the timing, frequency or severity of insured events, or timing and amount of claim settlements and expenses.	Regular monitoring of actual versus expected claims and expenses. Regular review of actuarial assumptions. Management of persistency through high quality customer service. Selective use of reinsurance.
Credit Risk	The risk of loss or other adverse impact on the Group arising from one party to a financial instrument failing to discharge an obligation.	Credit risk policy and investment policy reviewed and approved at least annually by the Board. Regular monitoring of exposures relative to credit risk limits including credit ratings limits for investment counterparties and concentration limits.
Operational Risk	The risk of loss or other adverse impact on the Group arising from inadequate or failed internal processes, personnel or systems or external events.	Operational policies, processes and controls. Regular Risk and Control Self-Assessment process. Event and issue management process, root cause analysis and learning from adverse experience.
Liquidity Risk	The risk of loss or other adverse impact on the Group arising from insufficient liquidity resources being available to meet obligations as they fall due.	Liquidity framework reviewed and approved at least annually by the Board. Liquidity buffer maintained to cover severe stress, including derivatives and reinsurance collateral requirements. Close matching of asset and liability cash flows and prudent levels of investment in illiquid assets.



Risk	Description	Mitigating actions and controls
Group Risk	The risk of loss or other adverse impact on the Group arising from financial or nonfinancial relationships between entities within the Group. This includes reputational, contagion, accumulation, concentration and intra-Group transactions risk.	Group risk policy reviewed and approved at least annually by the Board. Significant commonality of Board composition across the Group and its subsidiaries. Close scrutiny of intra-group transactions including external specialist input where appropriate. Stress and scenario testing through solvency self-assessment process. Reputational Risk policy and escalation process.
Strategic Risk	adverse impact on the Group arising from failing to identify and react appropriately to opportunities and/or threats arising from changes in the market, some of which may	Strategic risk policy reviewed and approved at least annually by the Board.
Sustainability Risk	The risk of loss or other adverse impact on the Group arising from environmental, social and governance ("ESG") risks, or the risk of adverse social or environmental externalities arising from the activities of the Group.	Investment policy including ESG limits, and regular monitoring and reporting of exposures relative to those limits. Diversified investment portfolio. Corporate social responsibility, and community investment.

Further information relating to risk management is outlined in Note 1 to the Financial Statements.



Corporate Governance

Directors and Officers

Directors

Jonathan Yates, Non-Executive Director and Chairman of the Board

Jonathan is a Fellow of the Institute of Actuaries with over thirty years' experience in the life insurance industry. He was previously CEO of Windsor Life Assurance Company Limited and, subsequently, Guardian Assurance Company Limited and a Director of various companies within the respective Groups, including Ark Life Assurance Company Limited in Ireland. Jonathan was also previously Group Finance Director of Phoenix Group Holdings plc; a UK listed company as well as a Director of various Group companies, including the life insurance companies within the Group and Ignis Asset Management.

He has previously held non-Executive Directorships of Paternoster Insurance Company Limited, in the UK, and The Empire Life Insurance Company, in Canada. Jonathan is currently a non-Executive Director with the Viridium Group in Germany, including the various life insurance companies within the Group. He is also Chairman of MLIDAC.

Clive Rowe, Non-Executive Director and Chairman of the Investment Committee

Until October 2019 Clive was a General Partner and Managing Member of Oskie Capital Management, a New York based investment fund focused on companies going through significant transformations. He founded the firm in 2010 and was a Portfolio Manager responsible for investments in media, telecom, energy and health care including managed care organisations (health insurers). Prior to founding Oskie Capital, Clive was a partner at SLS Capital, a New York based long short equity fund which he co-founded in 1999. Prior to his career in the investment business, Clive worked at Monitor Company, a strategy consultancy where he co-led the restructuring Group.

Clive is currently a Board Member of E-L Financial, a Toronto based holding company with a portfolio of investments. E-L owns a Canadian life insurer Empire Life Insurance Company (regulated by OSFI) and he serves on its Board and as Chairman of its Investment Committee. He is also on the Board of Algoma Central Corporation, a publicly traded shipping company and there he is Chairman of the Corporate Governance Committee. In the past, Clive served on the Board of Dominion of Canada, a property and casualty insurer prior to its sale to Travelers in 2013. Clive also served as Chairman of the Board of Roadone Logistics, a Boston based trucking company, from 2012 to June 2015.

Paul Bohus, Non-Executive Director and Chairman of the Audit & Compliance Committee

Paul is a Senior Vice President of Corporate Development at Enstar. He has significant experience in the (re)insurance industry, particularly in mergers and acquisitions. Paul has been with Enstar since 2014 and is responsible for executing and overseeing all stages of the acquisition process including strategy, alternative capital, due diligence, valuation, financial impact analysis and integration. Prior to joining Enstar, Paul spent over ten years in public accounting, focusing on the reinsurance industry. Paul is a Certified Public Accountant (Ohio, USA).



Michael Hermann Winkler, Non-Executive Director and Chairman of the Risk Committee

Michael is a member of the Swiss Association of Actuaries. He is the Managing Director of RefinSol GmbH, of which he is also the founder and Executive Director, providing consulting services for international reinsurance companies.

Michael has also served as CEO of WRM Reinsurance AG, a specialised carrier for bespoke reinsurance transactions for life insurance companies in the area of Financial Solutions.

Michael brings over thirty years of experience to Monument Re, having covered multiple roles in the life reinsurance industry since 1980.

Manfred Maske, Executive Director and Group Chief Executive Officer

Manfred is a Fellow of the Institute of Actuaries with over twenty years of experience in the life industry across a number of territories. He was previously CEO and Director of Legal and General Reinsurance in Bermuda and CEO and Director of Legal & General Gulf in the Middle East. He has worked previously in a range of management and technical roles within Legal & General in the UK, culminating in the role of International Actuary, where he sat on the Boards of start-ups and either as member or chair of the Investment Committee. Prior to this, Manfred held actuarial roles with PricewaterhouseCoopers in the UK, Old Mutual and Momentum Life in South Africa.

Appointed Actuary

Richard de Haan
 PricewaterhouseCoopers LLP
 300 Madison Avenue
 New York, NY 10017
 USA

Company Secretary and Registered Office

 Conyers Corporate Service (Bermuda) Limited Clarendon House
 2 Church Street
 Hamilton, HM11
 Bermuda

Auditors

PricewaterhouseCoopers Ltd.,
 Chartered Professional Acountants
 Washington House
 16 Church Street
 Hamilton, HM12
 Bermuda



Officers

Alex Brogden, Group Chief Financial Officer

Alex is a Fellow of the Institute of Actuaries with over fifteen years of experience in the life industry. His previous role was Senior Corporate Actuary at the Phoenix Group, where his role included pricing and capital structuring of acquisitions and reinsurance, managing the Group's defined benefit pension schemes and developing significant capital management actions. He was previously Pricing Actuary at Admin Re (part of the Swiss Re Group), pricing closed fund transactions, including the c.GBP750m acquisition of Barclays Life. Prior to that, Alex was a life insurance consultant at Willis Towers Watson and worked on a number of client projects, across the UK, Europe, US and Asia.

Roger Thompson, Group Chief Investment Officer

Roger is a Chartered Accountant and Chartered Financial Analyst with over twenty-five years of experience in treasury and investments. His previous role was Chief Investment Officer at Enstar Group Limited, where his role included oversight of external investment managers, modelling of investment returns for potential acquisition targets, designing and executing optimal investment strategies for newly acquired companies. Roger was previously an Executive Vice President, Chief Investment Officer at AXIS Capital Holdings Limited and had involvement in AXIS's IPO and various capital raising projects, including debt, equity, preferred shares and LOC credit facilities.

Neil Burt, Group Chief Actuary

Neil is a Fellow of the Institute of Actuaries with over fifteen years of experience in the life industry and a first class honours degree in mathematics. Neil was previously the Approved Actuary and Head of Actuarial Reporting for Legal & General Re, responsible for providing an opinion on the sufficiency of the company's long-term reserves and determining capital requirements in accordance with the Bermuda Monetary Authority ("BMA") rules. Prior to Legal & General Re, Neil transferred from within the Legal & General Group in the UK where he worked within the Legal & General Retirement Finance team. In the UK, Neil supported the development of the Solvency II reporting, strategic planning and the international expansion of the Retirement division. Prior to Legal & General, Neil was an actuarial manager at Deloitte working on a number of Solvency II and M&A projects.

David Leach, Group Chief Risk Officer

David is a Fellow of the Institute of Actuaries, with over twenty years of experience in life insurance. Prior to joining Monument Re, David held senior risk management roles at ReAssure Life Limited and Guardian Financial Services. He has also worked as an actuarial consultant at EY, Deloitte and Willis Towers Watson and as a pricing actuary at Munich Re. His consulting work focused on mergers and acquisitions in Europe and Asia, risk management, financial reporting and actuarial audit. David has written a number of articles on risk and actuarial topics, and chaired the Stress and Scenario Testing working party of the Institute and Faculty of Actuaries. David has a first class honours degree in economics from the University of Warwick.



Anthony Philip, Group Head of Compliance and Corporate Governance

Anthony has over 25 years of experience serving as a Barrister and Attorney in the financial services industry in Bermuda. His last role was CEO of American International Company Ltd. ("AIG Bermuda"). Prior to that, he was Senior Vice President & General Counsel of AIG Bermuda. Anthony has served as a Senior Legal Adviser with Flagstone Reinsurance Limited, West End Capital Management (Bermuda) Limited (a fund management company) and Appleby, Spurling and Kempe Barristers and Attorneys. He was also the Manager of the Companies, Partnerships and Permits Division at the BMA.

Officers of the Group, employed by the subsidiary entities

Carlo Elsinghorst – Chief Executive Officer, Ireland

Carlo has over 20 years of experience in the life and pensions industry in Ireland, The Netherlands and the UK. Before he was appointed CEO of Monument Insurance Ireland in 2020, his most recent positions were CFRO of Monuta Holding in The Netherlands, CFO of Friends First in Ireland and CRO & Interim CEO of Eureko Reinsurance Ireland. He also held senior management positions at Achmea in The Netherlands. Before entering into managerial roles, he worked as a consulting actuary at Mercer in London. Carlo holds a Master's degree in Mathematics from Delft University of Technology, qualified as an actuary and completed an MBA at INSEAD in France.

Olivier Schmidt-Berteau - Chief Executive Officer, Luxembourg

Olivier has over 20 years of experience in the insurance industry. He has served in Luxembourg since December 2006, first as Risk Manager and Financial Controller, then Chief Financial Officer and finally from June 2010 as Chief Executive Officer of Aspecta Luxembourg International S.A., a company of the Talanx Group. In his latest function, he had responsibility to set up the run-off of the company. From June 2009 Olivier was also Executive Director of the finance and investment company of the Group in Luxembourg, Talanx Finanz (Luxemburg) S.A. From June 2009, Olivier also held this position within EURO International Reinsurance S.A. Luxemburg to prepare and complete the sale of the company one year later. Prior to that, Olivier had nearly 10 years of experience in Germany in a number of senior management roles primarily in Risk Management and Financial Controlling with Gerling Beteiligungs-GmbH, Gerling G&A Versicherungs-AG and General Accident Versicherungs-AG. Olivier graduated from the Institut d'Etudes Politiques de Paris and holds a law degree.

Aidan Holton – Group Chief Operating Officer

Aidan has over 30 years' experience in the insurance sector, with a broad range of domestic and international experience. Aidan has led large teams of Accounting, Actuarial and IT Development staff through significant challenges and periods of organisational change. Aidan started his career with Irish Life in Dublin, where he originally trained as an accountant, working in a variety of roles from group finance to IT and sales. He was appointed to the role of Group CFO in Aviva Ireland in 2008, and subsequently worked in London and Paris with Aviva Europe. In 2013 he joined the Board of New Ireland Assurance Company as an Independent Non-Exec Director, and in 2014 was appointed as CEO of SCOR Global Life Reinsurance in Ireland. Aidan is a Board member of Insurance Ireland and Chair of the members International Council as well as representing the Insurance Industry on the Irish Governments IFS2020 Industry Advisory Committee.



Colm Brennan – Group Head of Internal Audit

Colm has over 15 years of experience in the Financial Services sector with 10 years of experience in the insurance industry. Prior to taking up his current role he held the position of Head of Financial Control for Monument Assurance and Monument Insurance. In this role, Colm had overall responsibility for the controllership, financial reporting and regulatory reporting activities for the organisation. Prior to joining Monument, Colm held the position of Financial Accountant with Friends First Finance, an asset finance company. Colm is a Fellow of the Association of Chartered Certified Accountants, a Chartered Tax Adviser and member of the Chartered Institute of Internal Auditors.

Warwick Helps - Chief Executive Officer, Nordben, Guernsey

Warwick is a Fellow of the Association of Chartered Certified Accountants with 13 years of experience in the finance industry. Warwick has served at Nordben since January 2012, first as Deputy Chief Financial Officer, then Chief Financial Officer and finally from May 2016 as Chief Executive Officer. In his latest function, he has taken responsibility for executing Nordben's strategy to ensure the business is run off as efficiently and profitably as possible with a strong focus on excellent operational management and communication skills to be able to motivate the staff to meet the challenges of running off the liabilities of the Company. Prior to Nordben, Warwick was an audit manager at Deloitte working predominantly with a mixture of insurance clients.

Koen Depaemelaere – Chief Executive Officer, Belgium

Koen has more than 15 years of relevant experience in the BeNeLux insurance market and was Director and CEO of the Life Insurance business at AXA Belgium. He held a mandate as President and previously CEO of AXA Private Management. He was also the CEO of the largest BeNeLux broker Vanbreda Risk & Benefits. He has led several digital transformations as CEO of Portima/ Assurnet, the leading IT-platform in the Be Insurance sector, Chief Transformation Officer at SD Worx and CCO at Banksys/Worldline. Koen holds a Master of Engineering Science (ir.) from KU Leuven and an MBA from Vlerick Business School.

Aad Van Der Klugt - Chief Executive Officer, Robein Leven, Netherlands

Aad has over 40 years' experience in the insurance and financial sector in the Netherlands, and has led large organizations/teams (200 – 770 fte) through significant challenges and periods of organisational change. In his career he has held various senior management positions with a number of (medium) large insurance companies and pension administrators, such as ING, Nationale Nederlanden, Van Lanschot, Loyalis/APG, Vivat, Reaal, Zwitserleven and Mn Services.

Gemma Cerasi, Group Head of Human Resources

Gemma has over 15 years' experience within the Financial Services and IT sector. Prior to joining Monument Gemma's last role was Head of Human Resources for Ark Life. Prior to that she held various senior human resource roles within Aviva at a local and European level across their Life and Pensions and General Insurance businesses. Gemma started her career with Oracle where she previously held positions within their Learning and Development division.

The Board of Directors plays a critical role in the successful operation of Monument Re, being ultimately responsible for sound and prudent governance and oversight of the Company. The Board's duties, membership, frequency of meetings and quorum is defined in the Board charter. The mix of skills and experience of Board members ensures that there is an appropriate level of experience, knowledge and expertise that is commensurate with the nature, scale and complexity of Monument Re's business. Membership of the Board and its committees will be reviewed at least every three years, or more frequently upon a material change in business activities or risk profile, in compliance with the Bermuda Monetary Authority ("BMA")'s Group Supervision Rules.



Monument Re's Board includes four non-Executive Directors and one Executive Director whose duties include, but are not limited to:

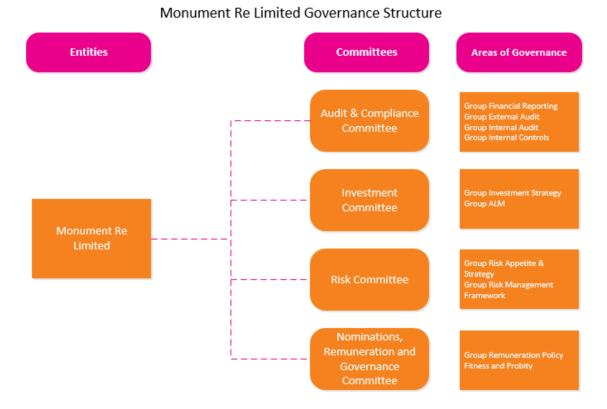
- Maintain an adequate understanding of the Company's total business and operations to be able to test and challenge the decisions of other Directors and Senior Management;
- Devote sufficient time to enable the proper discharging of the Director's governing function duties and attend all Board meetings where possible;
- Through Board meetings and activities, assist with determining the long and short-term strategy
 of the Company;
- When requested by the Board, represent the Company in its dealings with third parties;
- At all times comply with the legal, fiduciary and common law duties as a Director, as well as applicable regulation, including the requirements of the BMA and ensure that any conflicts of interest are properly resolved; and
- Liaise with external auditors, PricewaterhouseCoopers Ltd. ("PwC") Bermuda, as to their findings.

In line with international best practices, the Board has delegated its authority either directly or indirectly to a number of committees, which meet in Bermuda, each with their own terms of reference.



Corporate Governance Structure

The key Board committees at Monument Re are depicted below:



Note that the other Monument entities are each governed by a Board of Directors and have additional committees as their size and scope requires.



Committee	Key Attendees	Key Responsibilities
Audit and Compliance	Paul Bohus (Chairman);Michael Winkler; andClive Rowe	Ensuring the integrity of financial statements and the financial reporting process; Overseeing, challenging and reviewing both the internal and external audit functions; and Reviewing and monitoring the adequacy and effectiveness of the Company's compliance function, and risk and compliance training programs.
Risk	 Michael Winkler (Chairman); Paul Bohus; Jonathan Yates; and Manfred Maske 	Providing leadership, direction and oversight to Monument Re's risk appetite and tolerance, and Risk Management Framework; Reviewing and recommending for Board approval all risk policies; and Overseeing the effectiveness of the internal control system.
Investment	Clive Rowe (Chairman);Jonathan Yates;Michael Winkler; andManfred Maske	Overseeing the development of the investment strategy and the making, holding and disposal of investments; Monitoring compliance of investment portfolios with the policies, guidelines and risk limits; and Reviewing and approving periodically investment benchmarks and KPI's for investment portfolios and investment function.
Nominations, Remunerations and Governance	Jonathan Yates (Chairman);Clive Rowe; andPaul Bohus	Assisting with the determination of the overall remuneration policy for the Group; Reviewing membership of the Board and Committees to ensure fitness and probity; and Assisting the Board in ensuring it retains an appropriate balance of skills to support Monument Re's strategic objectives.



Directors' Report

Principal Activities

Monument Re is a Bermuda based Class E life reinsurer. Within risk appetite Monument Re seeks opportunities to assume European life (re)insurance companies, and efficiently operate these businesses and/or portfolios. The key activities relate to two principal areas, namely:

- Acquisition of portfolios or direct insurers, primarily those in run-off and targeting mainly annuity, guaranteed savings or linked products; and
- Reinsurance of long-dated, asset intensive liabilities, typically with guarantees.

Additionally Monument Re is the parent company and designated insurer of Monument Re Group (the "Group"), which is made of Monument Re and its subsidiaries and as such is subject to Group supervision by the BMA.

Accounting Records

The measures taken by the Directors to secure compliance with the Company's obligations to keep adequate accounting records are the use of appropriate systems, procedures and controls, and the employment of competent persons. The accounting records are kept at Crown House, 4 Par-la-Ville Road, Hamilton, HM08, Bermuda.

Accounting Period-End

These Consolidated Financial Statements are prepared for the year ended 31st December 2020.

Going Concern

The Directors have a reasonable expectation that the Company has adequate resources to continue in operational existence for the foreseeable future. Therefore, the Consolidated Financial Statements have been compiled on a going concern basis.

Results and Dividends

Results for the year are set in the Statement of Comprehensive Income below and show a profit before tax of EUR 473.0 million on ordinary activities for the year ended 31st December 2020. Dividends of EUR 25.0 million were paid to the shareholder during the year.

Business Review

In 2020, the Group completed the acquisitions of GreyCastle Holdings Ltd. (subsequently renamed Monument Holdings Ltd.) and its subsidiaries, and Cattolica Life DAC (subsequently renamed Omega Life DAC). Combined, these transactions have led to a bargain purchase gain of EUR 278.4 million.

In 2020, the Group completed the acquisition of portfolio of unit-linked International Portfolio Bond policies from Zurich Life Assurance plc ("Zurich Life"). In accordance with the approval of the Irish High Court, the portfolio has transferred as of the 30th November 2020, to Monument Life Insurance DAC in Ireland.

See the CEO report for further details.



Directors

The names of the persons who were Directors during the year ended 31st December 2020 are set out below:

Director	Date Appointed
Clive Rowe	1 st March 2017
Jonathan Yates	31 st October 2016
Manfred Maske	4 th May 2017
Michael Hermann Winkler	1 st March 2017
Paul Bohus	4 th May 2017

Events after the Period End

Please see Note 20 to the Consolidated Financial Statements.

Directors' Compliance Statement

The Directors acknowledge that they are responsible for securing the Company's compliance with its relevant obligations.

Disclosure of Information to Auditors

The Directors in office at the date of this report have each confirmed that as far as he is aware, there is no relevant audit information of which the Company's statutory auditors are unaware and he has taken all the steps that he ought to have taken as a Director in order to make himself aware of all the relevant audit information and to establish that the Company's statutory auditors are aware of that information.

On behalf of the Board

Director

30th April 2021

Director

30th April 2021



Consolidated Financial Statements

Statement of Directors' Responsibilities

The Directors submit their report together with the audited Consolidated Financial Statements for the year ended 31st December 2020.

Statement of Directors' Responsibilities

Bermuda law requires the Directors to prepare consolidated financial statements for each financial period that give a true and fair view of Monument Re Limited, together with its subsidiaries' (the "Group"), assets, liabilities and financial position at the end of the financial period and the profit or loss of the Group for the financial period. Under that law, the Directors have prepared the Consolidated Financial Statements in accordance with Generally Accepted Accounting Practice in UK & Ireland (accounting standards issued by the Financial Reporting Council of the UK, and promulgated by the Institute of Chartered Accountants in Ireland and Irish law), including Financial Reporting Standard 102, "The Financial Reporting Standard Applicable in the UK and Republic of Ireland" ("FRS 102"), and Financial Reporting Standard 103, "Insurance Contracts" ("FRS 103").

Additionally in accordance with the Insurance Accounts Regulations 1980 ("Regulations") issued by the BMA, the Group has to prepare Statutory Financial Statements ("SFS").

The Directors are responsible for keeping adequate accounting records that are sufficient to:

- Correctly record and explain the transactions of the Group;
- Enable, at any time, the assets, liabilities, financial position and profit or loss of the Group to be determined with reasonable accuracy; and
- Enable the Directors to ensure that the consolidated financial statements comply with FRS 102 and FRS 103 and enable those consolidated financial statements to be audited.

Under Bermuda law, the Directors shall not approve the consolidated financial statements unless they are satisfied that they give a true and fair view of the Group's assets, liabilities and financial position at the end of the financial period and the profit or loss of the Group for the financial period.

In preparing the financial statements, the Directors are required to:

- Select suitable accounting policies and then apply them consistently;
- Make judgements and estimates that are reasonable and prudent;
- State whether the consolidated financial statements have been prepared in accordance with applicable accounting standard and identify the standards in question, subject to any material departures from those standards being disclosed and explained in the Notes to the Financial Statements;
- Notify the company's shareholders in writing about the use of disclosure exemptions, if any, of FRS 102; and
- Prepare the consolidated financial statements on a going concern basis unless it is inappropriate to presume that the company will continue in business.

The Directors are also responsible for safeguarding the assets of the company and hence for taking reasonable steps for the prevention and detection of fraud and other irregularities.



Independent auditor's report

To the Board of Directors and Shareholder of Monument Re Limited

Our opinion

In our opinion, the consolidated financial statements present fairly, in all material respects, the consolidated financial position of Monument Re Limited (the Company) and its subsidiaries (together 'the Group') as at December 31, 2020, and their consolidated financial performance and their consolidated cash flows for the year then ended in accordance with United Kingdom Accounting Standards, comprising FRS 102 "The Financial Reporting Standard applicable in the UK and Republic of Ireland".

What we have audited

The Group's consolidated financial statements comprise:

- the consolidated statement of financial position as at December 31, 2020;
- the consolidated statement of comprehensive income for the year then ended;
- the consolidated statement of changes in equity for the year then ended;
- the consolidated statement of cash flows for the year then ended;
- the statement of accounting policies for the year then ended; and
- the notes to the consolidated financial statements.

Basis for opinion

We conducted our audit in accordance with International Standards on Auditing (ISAs). Our responsibilities under those standards are further described in the *Auditor's responsibilities for the audit of the consolidated financial statements* section of our report.

We believe that the audit evidence we have obtained is sufficient and appropriate to provide a basis for our opinion.

Independence

We are independent of the Group in accordance with the International Code of Ethics for Professional Accountants (including International Independence Standards) issued by the International Ethics Standards Board for Accountants (IESBA Code) and the ethical requirements of the Chartered Professional Accountants of Bermuda Rules of Professional Conduct (CPA Bermuda Rules) that are relevant to our audit of the consolidated financial statements in Bermuda. We have fulfilled our other ethical responsibilities in accordance with the IESBA Code and the ethical requirements of the CPA Bermuda Rules.

Other information

Management is responsible for the other information. The other information comprises all of the information in the Annual Report other than the financial statements and our auditors' report thereon.



Our opinion on the consolidated financial statements does not cover the other information and we do not express any form of assurance conclusion thereon.

In connection with our audit of the consolidated financial statements, our responsibility is to read the other information identified above and, in doing so, consider whether the other information is materially inconsistent with the consolidated financial statements or our knowledge obtained in the audit, or otherwise appears to be materially misstated. If, based on the work we have performed, we conclude that there is a material misstatement of this other information, we are required to report that fact. We have nothing to report in this regard.

Responsibilities of management for the consolidated financial statements

Management is responsible for the preparation and fair presentation of the consolidated financial statements in accordance with United Kingdom Accounting Standards, comprising FRS 102 "The Financial Reporting Standard applicable in the UK and Republic of Ireland", and for such internal control as management determines is necessary to enable the preparation of consolidated financial statements that are free from material misstatement, whether due to fraud or error.

In preparing the consolidated financial statements, management is responsible for assessing the Group's ability to continue as a going concern, disclosing, as applicable, matters related to going concern and using the going concern basis of accounting unless management either intends to liquidate the Group or to cease operations, or has no realistic alternative but to do so.

Auditor's responsibilities for the audit of the consolidated financial statements

Our objectives are to obtain reasonable assurance about whether the consolidated financial statements as a whole are free from material misstatement, whether due to fraud or error, and to issue an auditor's report that includes our opinion. Reasonable assurance is a high level of assurance, but is not a guarantee that an audit conducted in accordance with ISAs will always detect a material misstatement when it exists. Misstatements can arise from fraud or error and are considered material if, individually or in the aggregate, they could reasonably be expected to influence the economic decisions of users taken on the basis of these consolidated financial statements.

As part of an audit in accordance with ISAs, we exercise professional judgment and maintain professional scepticism throughout the audit. We also:

- Identify and assess the risks of material misstatement of the consolidated financial statements,
 whether due to fraud or error, design and perform audit procedures responsive to those risks, and
 obtain audit evidence that is sufficient and appropriate to provide a basis for our opinion. The risk of
 not detecting a material misstatement resulting from fraud is higher than for one resulting from error,
 as fraud may involve collusion, forgery, intentional omissions, misrepresentations, or the override of
 internal control.
- Obtain an understanding of internal control relevant to the audit in order to design audit procedures that are appropriate in the circumstances, but not for the purpose of expressing an opinion on the effectiveness of the Group's internal control.
- Evaluate the appropriateness of accounting policies used and the reasonableness of accounting estimates and related disclosures made by management.



- Conclude on the appropriateness of management's use of the going concern basis of accounting and, based on the audit evidence obtained, whether a material uncertainty exists related to events or conditions that may cast significant doubt on the Group's ability to continue as a going concern. If we conclude that a material uncertainty exists, we are required to draw attention in our auditor's report to the related disclosures in the consolidated financial statements or, if such disclosures are inadequate, to modify our opinion. Our conclusions are based on the audit evidence obtained up to the date of our auditor's report. However, future events or conditions may cause the Group to cease to continue as a going concern.
- Evaluate the overall presentation, structure and content of the consolidated financial statements, including the disclosures, and whether the consolidated financial statements represent the underlying transactions and events in a manner that achieves fair presentation.
- Obtain sufficient appropriate audit evidence regarding the financial information of the entities or business activities within the Group to express an opinion on the consolidated financial statements.
 We are responsible for the direction, supervision and performance of the group audit. We remain solely responsible for our audit opinion.

We communicate with those charged with governance regarding, among other matters, the planned scope and timing of the audit and significant audit findings, including any significant deficiencies in internal control that we identify during our audit.

Chartered Professional Accountants Hamilton, Bermuda

April 30, 2021



Monument Re Limited Consolidated Financial Statements

Consolidated Statement of Comprehensive Income General Business Technical Account For the years ended 31st December 2020 and 2019

	Notes	Year Ended 31 st December 2020 €'000	Year Ended 31 st December 2019 €'000
Earned premiums, net of reinsurance	Notes	€ 000	€ 000
Gross premiums written	4	16,885	21,366
Net premiums earned	_	16,885	21,366
Investment income	5	151	269
Gains/(losses) on realisation of investments	5	(158)	(22)
Unrealised gains/(losses) on investments	5	59	(64)
Claims incurred Claims paid			
- gross amount	14	(8,207)	(8,198)
Net claims paid	_	(8,207)	(8,198)
Change in the provision for claims			
- gross amount	14	(2,670)	839
Change in the net provision for claims		(2,670)	839
Claims incurred	_	(10,877)	(7,359)
Operating expenses	6	(5,483)	(10,693)
Foreign exchange gains/(losses)		116	(49)
Tax on profit on the general business account	7	454	(215)
Balance on the general business technical accoun	t =	1,147	3,233



Consolidated Statement of Comprehensive Income Long-Term Business Technical Account For the years ended 31st December 2020 and 2019

	Notes	Year Ended 31 st December 2020 €'000	Year Ended 31 st December 2019 €'000
Earned premiums, net of reinsurance	Notes	€ 000	€ 000
Gross premiums written	4	84,283	499,773
Outward reinsurance premiums	·	(3,050)	(2,783)
Net premiums earned	-	81,233	496,990
Investment income	5	36,502	13,012
Gains/(losses) on realisation of investments	5	25,344	37,926
Unrealised gains/(losses) on investments	5	(4,224)	(98)
Income from deposits with ceding undertakings	5	167,859	11,877
Other technical income, net of reinsurance		19,975	3,319
Other income/(loss)		1,074	984
Claims incurred, net of reinsurance Claims paid			
- gross amount	14	(270,609)	(109,076)
- reinsurers' share	14	1,661	7,545
Net claims paid	_	(268,948)	(101,531)
Change in the provision for claims			
- gross amount	14	237,262	(397,940)
- reinsurers' share	14	1,364	(3,713)
Change in the net provision for claims	_	238,626	(401,653)
Net claims incurred		(30,322)	(503,184)
Operating expenses	6	(73,031)	(31,203)
Other technical charges, net of reinsurance		(3,794)	(2,266)
Foreign exchange gains/(losses)		(4,488)	2,236
Tax on profit on the long-term business account	7	2,174	947
Balance on the long-term business technical account	=	218,302	30,540



Consolidated Statement of Comprehensive Income Non-Technical Account For the years ended 31st December 2020 and 2019

Balance on the General business technical account Balance on the Long-term business technical account Tax credit attributable to balance on General and Long-term business	lotes	€'000 1,147 218,302	€'000 3,233
Balance on the Long-term business technical account Tax credit attributable to balance on General and Long-		•	3,233
Tax credit attributable to balance on General and Long-		218,302	
l -			30,540
Itarm husinass			
Lettii busiiless	7	(2,628)	(732)
Shareholder's pre-tax profit from technical accounts		216,821	33,041
Investment income	5	2,008	861
Unrealised gains/(losses) on investments	5	3,448	4
Other income/(loss)		(1,574)	253
Gain on acquisition	2	278,414	21,121
Foreign exchange gains/(losses)		(544)	(24)
Operating expenses	6	(25,611)	(13,818)
Profit on ordinary activities before tax	•	472,962	41,438
Tax on profit on ordinary activities	7	2,581	558
Profit on ordinary activities after tax		475,543	41,996
Other comprehensive loss, net of tax	,	_	3,092
Total comprehensive income after tax		475,543	45,088

The accounting policies and estimation techniques in Statement of Accounting Policies and Notes to the Financial Statements below form an integral part of these Consolidated Financial Statements.

All of the amounts above relate to continuing activities.



Consolidated Statement of Financial Position As at 31st December 2020 and 2019

		December	December
	Notes	2020 €'000	2019 €'000
Assets	Notes	C 000	C 000
Investments			
Other financial investments	9	1,266,779	1,057,935
Deposits with ceding undertakings	9	2,955,259	_
0		4,222,038	1,057,935
Assets covering unit-linked liabilities	9,10	1,403,992	987,233
Reinsurers' share of technical provisions			
Long-term business provision (1)	11,14	11,070	9,779
Technical provisions for unit-linked liabilities	14	93,322	94,195
		104,392	103,974
Debtors			
Debtors arising out of direct insurance and reinsurance			
operations	12	26,949	4,213
Other debtors	12	14,915	18,251
Owed by group companies	12	453	31,077
		42,317	53,541
Cash and cash equivalents		349,408	281,236
(restricted 2020: EUR 10,981 and 2019: EUR 20,175)			
Intangible assets (1)	11	14,941	15,846
Other assets		3,458	294
Prepayments and accrued income			
Accrued interest		12,989	12,721
Deferred expenses		871	336
Other prepayments and accrued income		7,254	3,494
		21,114	16,551
Total assets		6,161,660	2,516,610

⁽¹⁾ The balances for the year ended 31st December 2019 were restated to reflect the impact of an adjustment related to Asset Value-In-Force to correct the negative reserves pertaining to investment contracts. Refer to Note 11 for further details.



Consolidated Statement of Financial Position – Continued As at 31st December 2020 and 2019

Notes		
	€'000	€'000
13	52,491	52,491
13	486,758	109,924
	567,879	117,336
	(375)	(375)
-	1,106,753	279,376
14	_	68,429
11,14	3,458,261	1,015,161
14	9,558	7,454
=	3,467,819	1,091,044
9	1,403,992	987,233
14	96,314	98,557
15	21,087	21,421
15	867	6,697
16	40,488	16,348
_	62,442	44,466
_	24,340	15,934
=	6,161,660	2,516,610
	13 14 11,14 14 9 14	13

⁽¹⁾ The balances for the year ended 31st December 2019 were restated to reflect the impact of an adjustment related to Asset Value-In-Force to correct the negative reserves pertaining to investment contracts. Refer to Note 11 for further details.





The accounting policies and estimation techniques in Statement of Accounting Policies and Notes to the Financial Statements below form an integral part of these Consolidated Financial Statements.

On behalf of the Board

Director

30th April 2021

Directo

30th April 2021



Consolidated Statement of Changes in Equity For the years ended 31st December 2020 and 2019

	Called-up Share Capital €'000	Capital Contribution €'000	Profit and Loss Reserve €'000	Foreign Currency Translation Reserve €'000	Total €'000
Balance at 1 st January 2020	52,491	109,924	117,336	(375)	279,376
Profit on ordinary activities, after tax Total comprehensive income/(loss), net of tax			475,543 475,543		475,543
Dividend distributions	_	_	(25,000)	_	(25,000)
Capital contributions	_	376,834	_	_	376,834
Total transactions with owners, recognised directly in equity Balance at 31 st December 2020		376,834 486,758	(25,000) 567,879	(375)	351,834 1,106,753

	Called -up Share Capital €'000	Capital Contribution €'000	Profit and Loss Reserve €'000	Foreign Currency Translation Reserve €'000	Total €'000
Balance at 1 st January 2019	56,028	89,479	77,509	(3,467)	219,549
Profit on ordinary activities, after tax	_	_	41,996	_	41,996
Share redenomination	(3,537)	445		3,092	
Total comprehensive income/(loss), net of tax	(3,537)	445	41,996	3,092	41,996
Dividend distributions	_	_	(2,169)		(2,169)
Capital contributions	_	20,000	_	_	20,000
Total transactions with owners, recognised directly in equity	_	20,000	(2,169)	_	17,831
Balance at 31 st December 2019	52,491	109,924	117,336	(375)	279,376



Consolidated Statement of Cash Flows For the years ended 31st December 2020 and 2019

		Year Ended 31 st December 2020	Year Ended 31 st December 2019
Not such from an austing activities	Notes	€′000	€′000
Net cash from operating activities	18	34,854	549,985
Interest received		25,628	6,127
Taxation received/(paid)	_	2,581	558
Net cash generated from operating activities		63,063	556,670
Cash flow from investing activities			
Acquisition of subsidiary (net of cash acquired)		(371,733)	(15,845)
Proceeds from the sale of investments		1,569,615	790,525
Purchases of investments		(1,544,606)	(1,187,028)
Net cash used in investing activities	_	(346,724)	(412,348)
Cash flow from financing activities			
Capital contribution		376,833	_
Dividends paid		(25,000)	_
Net cash generated from financing activities	_	351,833	
Net increase in cash and cash equivalents		68,172	144,322
Cash and Cash Equivalents at the beginning of th	e		
year		281,236	137,558
Effect of exchange rate on cash and cash			
equivalents		_	(644)
Cash and Cash Equivalents at the end of the yea	r	349,408	281,236



Statement of Accounting Policies

General Information

Monument Re Limited ("Monument Re" or the "Company") is a long-term class E reinsurer under Bermuda's Insurance Act of 1978. The principal activities of the Company together with its subsidiaries (the "Group") are to acquire or reinsure closed blocks of savings and protections business, annuity risks and unit-linked products. Monument Re is the Designated Insurer of the Group. The Company is a private company incorporated in Bermuda with its principal place of business being Crown House, 4 Parla-Ville, Hamilton, HM08, Bermuda.

At the year-end, the Company's immediate parent company is Monument Finco Limited ("Finco"), a Cayman based company, which is owned by Monument MIDCO Limited ("MIDCO"), which is owned by the ultimate parent, Monument Insurance Group Limited ("MIGL"), both of which are Bermuda domiciled.

Statement of Compliance

The Consolidated Financial Statements have been prepared in compliance with United Kingdom Accounting Standards ("UK GAAP"), including Financial Reporting Standard 102, "The Financial Reporting Standard applicable in the UK and Republic of Ireland" ("FRS 102"), and Financial Reporting Standard 103, "Insurance Contracts" ("FRS 103").

Summary of Significant Accounting Policies

The significant accounting policies used in the preparation of the Consolidated Financial Statements are set out below.

Basis of Presentation

The Consolidated Financial Statements have been prepared under the historical cost convention, as modified by the measurement of certain financial assets and liabilities at fair value through profit and loss. The preparation of Consolidated Financial Statements in conformity with FRS 102 and FRS 103 requires the use of certain critical accounting estimates. It also requires management to exercise its judgement in the process of applying the Company's accounting policies. The areas involving a higher degree of judgement or complexity, or areas where assumptions and estimates are significant to the Consolidated Financial Statements, are disclosed in Critical Accounting Judgements and Estimation Uncertainty below.

a. Going Concern

When preparing Consolidated Financial Statements, management performs an assessment of the Company's ability to continue as a going concern. An entity is a going concern unless management either intends to liquidate the entity, cease trading, or has no realistic alternative but to do so. In assessing whether the going concern assumption is appropriate, management takes into account all available information about the future, which is at least, but is not limited to, twelve months from the date when the Consolidated Financial Statements are authorised for issue. The Consolidated Financial Statements are compiled on a going concern basis, unless management determines in their assessment applying the above criteria that such a basis of presentation would not be appropriate.



b. Basis of Consolidation

The Consolidated Financial Statements include the financial statements of the Company and all of its subsidiary undertakings.

A subsidiary is an entity controlled by the parent. Control is the power to govern the financial and operating policies of an entity so as to obtain benefits from its activities.

The Company consolidates its investees when it owns directly or indirectly through its subsidiaries more than 50% of voting power of that entity, unless it can be clearly demonstrated that such ownership does not constitute control. The Company also consolidates its investees when it has less than 50% of voting power of that entity, however it has control based on other factors.

Any subsidiary undertakings or associates sold or acquired during the period are included up to, or from, the dates of change of control or change of significant influence respectively.

All intra-group transactions, balances, income and expenses are eliminated on consolidation.

c. Comparative Information

The comparative information has been restated to reflect the impact of an adjustment related to Asset Value-In-Force to correct the negative reserves pertaining to investment contracts. Refer to Note 11 for further details.

Business Combination and Goodwill

Business combinations are accounted for by applying the purchase method. The cost of a business combination is the fair value of the consideration given, liabilities incurred or assumed and of equity instruments issued as would be determined by an independent market participant plus the costs directly attributable to the business combination.

On acquisition of a business, fair values are attributed to the identifiable assets, liabilities and contingent liabilities. Where the fair value of contingent liabilities cannot be reliably measured they are disclosed on the same basis as other contingent liabilities.

Intangible assets acquired as part of an acquisition of a business are not capitalised separately from goodwill unless, based on circumstances, such recognition would provide meaningful information and the fair value can be measured reliably on initial recognition. Intangible assets acquired as part of an acquisition are not recognised where they arise from legal or other contractual rights, and where there is no history of exchange transactions. Negative value-in-force (asset VIF or "AVIF") related to acquired unit-linked investment products is recognized as an intangible asset. AVIF related to non-linked business is offset against technical provisions. Amortization pattern is based on the expected run-off of the unit linked assets, based on the lapse rate assumed on the acquisition date (the AVIF should generally move in line with the unit linked assets). Impairment analysis is required to be performed annually. Impairment is driven by excessive lapses rather than market movements post acquisition.

Goodwill recognised represents the excess of the fair value and directly attributable costs of the purchase consideration over the fair values to the Company's interest in the identifiable net assets, liabilities and contingent liabilities acquired.

Goodwill is amortised over its expected useful life. Goodwill is assessed for impairment when there are indicators of impairment and any impairment is charged to the Consolidated Statements of Comprehensive Income. Reversals of impairment are recognised when the reasons for the impairment no longer apply.

Statement of Accounting Policies Cont'd



Where the fair value of the Company's interest in the assets, liabilities and contingent liabilities acquired exceeds the fair value of the purchase consideration and directly attributable costs, a gain on acquisition arises. The gain up to the value of the monetary assets and liabilities over which it has been attributed is recognized in the Consolidated Statements of Comprehensive Income for the period in which the Company is expected to benefit. Any material non-monetary residual balance is recognized in the Consolidated Statements of Financial Position and released to profit and loss over the period in which said assets are recovered.

Portfolio Transfer

Transferred assets and liabilities are valued in accordance with the Company's accounting policies for specific assets and liabilities. The Company presents the compensation received as premiums and losses transferred are recorded within 'Claims incurred' in the Consolidated Statements of Comprehensive Income.

Basis of Accounting for Insurance and Reinsurance Business

a. Contract Classification

The Group issues or assumes contracts that transfer insurance risk, financial risk or both. The contracts issued or assumed by the Group include savings and protections contracts, annuity risks and unit-linked products.

Insurance contracts are those contracts that transfer significant insurance risk or contracts designated as discretionary participation contracts. Such contracts may also transfer financial risk. As a general guideline, the Company determines whether it has significant insurance risk by comparing benefits payable after an insured event with benefits payable if the insured event had not occurred.

Investment contracts are those contracts that transfer financial risk with no significant insurance risk and are not contracts designated as discretionary participation contracts. Unit-linked contracts written by the Company, where the liability under the contract is dependent on the value of the underlying financial assets, are classified as either insurance contracts or investment contracts depending on the level of insurance risk transferred.

b. Long Term Business

Premiums Written

Premiums are written and earned when due for payment, irrespective of whether they relate in whole or in part to a later accounting period, together with regular periodic premiums received on contracts entered into in previous years. Any related commissions are expensed as incurred.

Claims

Claims are accounted for when notified or due for payment. Claims payable include related external claims handling costs.

Long-Term Business Provision

The Company has determined UK GAAP liabilities to be equivalent to Bermudian Technical Provisions ("TP") which is the sum of Best Estimate Liabilities ("BEL") and a Risk Margin ("RM"), as determined under the Economic Balance Sheet regime.

The BEL is based on an assessment of cash flows required to satisfy insurance obligations. Best estimate corresponds to a probability weighted average of future cash flows with an allowance,



where applicable, for contract boundaries. The BEL is determined by discounting the best estimate cash flows at the applicable curve depending on the underlying approach adopted. The currency of the curve is represented by the currency of the policyholder liabilities.

The cash flow projections used in the calculation of the best estimate take account of all future cash in- and out-flows required to settle the insurance obligations attributable to the lifetime of the policy, subject to contract boundaries. The cash flows are defined to continue up to the point at which:

- The insurer is no longer required to provide coverage;
- The insurer has the right or the practical ability to reassess the risk of the particular policyholder and, as a result, can set a price that fully reflects that risk; and
- The insurer has the right or the practical ability to reassess the risk of the portfolio that contains the contract and, as a result, can set a price that fully reflects the risk of that portfolio.

The RM reflects the cost of capital that a third party would apply were it to provide a price for the assumption of the BEL. It follows a cost of capital approach, with a 6% cost of capital charge (as prescribed by the Bermuda Monetary Authority rules). It covers all non-hedgeable risks, including insurance, operational and counterparty risk capital, projected over the contract period and discounted at risk-free.

We consider this to be an appropriate approximation of fair value, and consistent with how the business is managed more generally.

Where reserves on policies are negative (i.e. an asset rather than a liability) the negative reserve is offset against positive reserves for policies within the same grouping.

Liability adequacy testing on its insurance liabilities is performed to ensure that the carrying amount of the liabilities is sufficient to cover current estimates of future cash flows. When performing the liability adequacy test, the Company discounts all contractual cash flows and compares this amount with the carrying value of the liability. Any deficiency is immediately charged to the Consolidated Statements of Comprehensive Income by establishing a provision for reserves.

Discretionary participation features

A discretionary participation contract entitles the policyholder to receive bonuses as a supplement to guaranteed benefits. Bonuses are declared and credited annually.

These discretionary increases or bonuses increase policy benefits and, once credited, become guaranteed. Discretionary increases or bonuses are recognized in the Consolidated Statements of Comprehensive Income within 'Change in the net provision for claims'.

Fund for Future Appropriations

The fund for future appropriations represents all discretionary participation fund liabilities for which the allocation between discretionary participation contract policyholders and the Shareholder has not been determined by the Appointed Actuary and the Board at the Statement of Financial Position date. Transfers between the fund for future appropriations and the



technical account represent the changes in these unallocated amounts between Statement of Financial Position dates.

Reinsurance

The Company cedes insurance premiums and risk in the normal course of business. Outwards reinsurance premiums are accounted for in the same accounting period as the related premiums for the direct insurance business being reinsured. Reinsurance assets include balances due from reinsurance companies for paid and unpaid losses, ceded unearned premiums and ceded future life policy benefits. Amounts recoverable from reinsurers are estimated in a manner consistent with the claim liability associated with the reinsured policy. Amounts recoverable under reinsurance contracts are assessed for impairment at each Statement of Financial Position date. If objective evidence of impairment exists, reinsurance assets are reduced to the level at which they are considered to be recoverable and an impairment loss is recognised in the technical account.

Deposits with ceding undertakings

Deposits with ceding undertakings represents a receivable for assets held by ceding companies in accordance within reinsurance agreements in which the Company acts as the reinsurer. The assets withheld by the ceding company are legally owned by those companies, however the assets are legally segregated from other accounts of the cedants and all economic rights and obligations on the underlying assets accrue to the Company. The assets are required to be sufficient to meet the associated policyholder obligations and any surplus or shortfall is periodically settled. The asset is recorded at fair value determined based on the fair value of the assets held on the Company's behalf by the ceding company.

Unit-linked investment contracts

These represent portfolios maintained to meet the specific investment objectives of policyholders who bear the credit, market and liquidity risks related to the investments. Financial liabilities in respect of unit-linked investment contracts are measured at fair value through profit and loss and are presented in the Consolidated Statements of Financial Position within 'Technical provisions for linked liabilities'. Fair values are determined at each reporting date by reference to the underlying financial assets and fair value adjustments are recognised in the Consolidated Statements of Comprehensive Income. Deposits and withdrawals in respect of unit-linked investment contracts are recorded directly as an adjustment to the liability to the policyholder in the Consolidated Statements of Financial Position. Fees from unit-linked investment contracts (included in 'Other technical income') and investment income and interest payable on contract balances are recognised in the Consolidated Statements of Comprehensive Income in the year they are assessed unless they relate to services to be provided in future years, in which case they are deferred and recognised as the service is provided. The liability is derecognised when the contract expires, is discharged or is cancelled.

c. General Business

Premiums Written

Premiums are written and earned when due for payment, irrespective of whether they relate in whole or in part to a later accounting period, together with regular periodic premiums received on contracts entered into in previous years. Any related commissions are expensed as incurred.



Claims

Claims are accounted for when notified or due for payment. Claims payable include related external claims handling costs.

General Business Provision

For general insurance products, the same approach is adopted as used for calculating the long-term business provision.

Foreign Currency

Foreign currency transactions are translated into the functional currency using the spot exchange rates at the dates of the transactions, except where this is not practical and the average exchange rates do not fluctuate significantly during the reporting period. The Company uses the posting date as an approximation of the date of the transaction.

At the end of each financial period foreign currency monetary items are translated to the functional currency using the closing rate. Non-monetary items measured at historical cost are translated using the exchange rate at the date of the transaction and non-monetary items measured at fair value are translated using the exchange rate when fair value was determined.

Foreign exchange gains and losses resulting from the settlement of transactions and from the translation at exchange rates at the end of the financial period of monetary assets and liabilities denominated in foreign currencies are recognised in the Consolidated Statements of Comprehensive Income.

For subsidiaries for which their local functional currency is not consistent with the functional currency of the Group, the results and financial position of the subsidiary are translated to the Group's presentational currency as follows:

- Assets and liabilities are translated at the closing rate at the balance sheet date;
- Income and expenses are translated at the average rate of exchange during the period; and
- All resulting exchange differences are recognised in 'Other comprehensive income'.

Share Capital Presented as Equity

An equity instrument is a contract that references a residual interest in the net assets of an entity and for which there is (i) no contractual obligation to deliver cash or another financial asset or to exchange financial assets or financial liabilities with another entity, potentially on unfavourable terms; or (ii) cannot be settled in a variable number of the entity's own equity instruments or other than by exchange of a fixed amount of cash or another financial asset for a fixed number of the entity's own equity instruments.

Equity shares are recognised when issued. Incremental costs directly attributable to the issue of new equity shares or options are shown in equity as a deduction, net of tax, from the proceeds.

Dividend Recognition

A dividend distribution to the Company's shareholders is recognized as a liability in the period in which the dividends are declared.



Cash and Cash Equivalents

Cash and cash equivalents includes cash-in-hand, deposits held on call with banks, other short-term highly liquid investments with original maturities of three months or less. Bank overdrafts, when applicable, are shown within borrowings in current liabilities.

Financial Instruments

The Company has chosen to apply the provisions of Sections 11 and 12 of FRS 102 to account for all of its financial instruments.

Basic Financial Assets

Basic financial assets, including cash, trade and other debtors, short-term deposits and investments in corporate bonds are initially recognised at transaction price (including transaction costs).

Cash, trade and other debtors are subsequently measured at amortised cost using the effective interest method. The Company's corporate bonds, equities, loans and certain term deposits are upon their initial recognition designated as at fair value through profit and loss (see Other Financial Assets for further discussion).

Other Financial Assets

Other financial assets are initially recognised at transaction price excluding transaction costs except for any other financial assets not measured at fair value through profit and loss. Other financial assets, as well as corporate bonds, are subsequently measured at fair value and the changes in fair value are recognised in profit or loss, except that investments in equity instruments that are not publicly traded and whose fair values cannot be measured reliably are subsequently measured at cost less impairment.

Realised gains and losses on investments carried at fair value through profit and loss are calculated as the difference between net sales proceeds and carrying value. In the case of investments included at amortised cost, realised gains and losses are calculated as the difference between sale proceeds and their latest carrying value. Movements in unrealised gains and losses on investments represent the difference between the fair value at the balance sheet date and their purchase price or their fair value at the last balance sheet date, together with the reversal of unrealised gains and losses recognised in earlier accounting periods in respect of investment disposals in the current period.

The Company uses derivatives to meet risk management objectives. Derivatives are initially recognised at fair value on the date on which a derivative contract is entered into and are subsequently re-measured at their fair value. Changes in the fair value are recognised immediately in the profit and loss account. All derivatives are carried as assets when the fair value is positive and as liabilities when the fair value is negative.

Financial assets are de-recognised when (a) the contractual rights to the cash flows from the asset expire or are settled, or (b) substantially all the risks and rewards of ownership of the financial asset are transferred to another party or (c) control of the financial asset has been transferred to another party who has the practical ability to unilaterally sell the financial asset to an unrelated third party without imposing additional restrictions.

At the end of each financial period, financial assets measured at amortised cost and equities whose fair values cannot be measured reliably are assessed for objective evidence of impairment. If there is objective evidence that a financial asset measured at amortised cost is impaired, an impairment loss is recognised in the Consolidated Statements of Comprehensive Income. The impairment loss is



reversed if, in a subsequent period, the amount of an impairment losses decreases as a result of an event occurring after the impairment was recognized.

Assets covering Linked Liabilities

Assets covering linked liabilities include managed funds which hold equities, corporate bonds, cash and cash deposits and derivatives. These assets are measured at fair value at each reporting date.

Financial Liabilities

Basic financial liabilities, including trade and other creditors and bank loans are initially recognised at transaction price and are subsequently carried at amortised cost, using the effective interest method.

Financial liabilities are derecognised when the liability is extinguished, that is when the contractual obligation is discharged, cancelled or expires. Borrowing costs are not capitalized.

Fair Value Measurements

The Company measures certain financial instruments, such as debt securities, equities whose values can be measured reliably, loans, certain term deposits and derivatives, at fair value at each reporting date. Fair value is the price that would be received to sell an asset or paid to transfer a liability in an orderly transaction between market participants at the measurement date.

The fair value measurement is based on the presumption that the transaction to sell the asset or transfer the liability takes place either in the principal market for the asset or liability or in the absence of a principal market, in the most advantageous market for the asset or liability. The fair value of an asset or a liability is measured using the assumptions that market participants would use when pricing the asset or liability, assuming that market participants act in their economic best interest.

The Company uses valuation techniques that are appropriate in the circumstances and for which sufficient data are available to measure fair value, maximising the use of relevant observable inputs and minimising the use of unobservable inputs. The values of financial assets and financial liabilities are measured at fair values that are quoted in active markets based on bid prices for financial assets or ask prices for financial liabilities.

All assets, liabilities and equity items for which fair value is measured or disclosed in the Consolidated Financial Statements are categorised within the fair value hierarchy, described as follows, based on the lowest level input that is significant to the fair value measurement as a whole.

- Level 1 The unadjusted quoted price in an active market for identical assets or liabilities that the entity can access at the measurement date.
- Level 2 Inputs other than quoted prices included within Level 1 that are observable (i.e. developed using market data) for the asset or liability, either directly or indirectly.
- Level 3 Inputs are unobservable (i.e. for which market data is unavailable) for the asset or liability.

For assets and liabilities that are measured at fair value in the Consolidated Financial Statements on a recurring basis, the Company determines whether transfers have occurred between levels in the hierarchy by re-assessing categorisation (based on the lowest level input that is significant to the fair value measurement as a whole at the end of each reporting period).



Investment Income

Investment income includes interest and dividend income and is net of investment expenses and withholding taxes.

Interest income is recognised as it accrues using the effective interest rate method.

Dividend income is recognised when the right to receive payment is established.

Employee Benefits

The Group operates a number of annual bonus plans for employees. An expense is recognised in the profit and loss account when the Group has a legal or constructive obligation to make payments under the plans as a result of past events and a reliable estimate of the obligation can be made.

In addition to the annual bonus plans for employees, the Company also operates a long-term incentive (LTI) plan. An expense is recognized when the Company has a legal or constructive obligation to make payments under the LTI plan as a result of past events and a reliable estimate of the obligation can be made. The Company recognises a liability under the LTI plan measured at the present value of the benefit obligation at the reporting date.

The Group operates a number of country-specific defined contribution plans for its employees. A defined contribution plan is a pension plan under which the Group pays fixed contributions into a separate entity. Once the contributions have been paid the Group has no further payment obligations. The contributions are recognised as an expense when they are due. Amounts not paid are shown in accruals in the balance sheet. The assets of the plan are held separately from the Group in independently administered funds.

Income Tax

Income tax expense for the financial period comprises current and deferred tax. Income tax expense is presented in the same component of total comprehensive income (profit and loss reserve or other comprehensive income) as the transaction or other event that resulted in the income tax expense. Current or deferred tax assets and liabilities are not discounted.

Current Tax

Current tax is the amount of income tax payable in respect of the taxable profit for the financial period or past financial periods. Current tax is measured at the amount of current tax that is expected to be paid using tax rates and laws that have been enacted or substantively enacted by the end of the financial period.

Deferred Tax

Deferred tax is recognised in respect of timing differences, which are differences between taxable profits and total comprehensive income as stated in the Consolidated Financial Statements. These timing differences arise from the inclusion of income and expenses in tax assessments in financial periods different from those in which they are recognised in Consolidated Financial Statements.

Deferred tax is recognised on all timing differences at the end of each financial period with certain exceptions. Unrelieved tax losses and other deferred tax assets are recognised only when it is probable that they will be recovered against the reversal of deferred liabilities or other future taxable profits.

Statement of Accounting Policies Cont'd



Deferred tax is measured using tax rates and laws that have been enacted or substantively enacted by the end of each financial period end and that are expected to apply to the reversal of the timing difference.

Related Party Transactions

The Company discloses transactions with related parties which are not wholly owned within the same Group. This disclosure includes transactions with shareholders and Directors. Where appropriate, transactions of a similar nature are aggregated unless, in the opinion of the Directors, separate disclosure is necessary to understand the effect of the transactions on the Consolidated Financial Statements.

Critical Accounting Judgements and Estimation Uncertainty

Estimates and judgements made in the process of preparing the Consolidated Financial Statements are continually evaluated and are based on historical experience and other factors, including expectations of future events that are believed to be reasonably possible under the circumstances.

a. Critical Judgement in Applying the Entity's Accounting Policies

In the application of the Company's accounting policies, as described in the Statement of Accounting Policies, the Directors are required to make judgements, estimates and assumptions about the carrying amounts of assets and liabilities that are not readily apparent from other sources.

b. Critical Accounting Estimates and Assumptions

The Directors make estimates and assumptions concerning the future of the Company in the process of preparing the Company's Consolidated Financial Statements. The resulting accounting estimates will, by definition, seldom equal the related actual results. The estimates and assumptions that have a significant risk of causing a material adjustment to the carrying amounts of assets and liabilities within the next financial year are addressed below:

Technical Provisions

The estimation of the ultimate liability arising from claims under life insurance contracts is the Company's most critical accounting estimate. There are several sources of uncertainty that need to be considered in the estimation of the liability that the Company will ultimately pay for those claims. Estimates are made to the expected number of claims for each of the periods in which the Company is exposed to risk. The calculation incorporates assumptions regarding average claims costs, durations and delay factors. The life assurance provision is based on assumptions in relation to mortality, persistency, expenses, inflation and the discount rate.

- Fair Value Measurements see Note 9 for further details.
- Business Combinations and Bargain Purchase Gain see Note 2 for further details.



1. Risk Management

a. Framework

The Company applies a risk governance framework aligned to the "Three Lines of Defence" model for Enterprise Risk Management. Such a model is widely adopted across the financial services industry and allows for appropriate segregation of risk ownership, oversight and assurance responsibilities:

- 1st line of defence: individuals and committees with direct responsibility for the management, control and reporting of risk;
- 2nd line of defence: individual and committees with responsibility for the design, coordination, oversight of the effectiveness and integrity of the Company's Risk Management and Internal Control Framework; and
- 3rd line of defence: individuals and committees providing independent assurance and challenge in respect of the effectiveness and integrity of the risk management framework.

The Company has defined high-level principles and standards to ensure that situations that could lead to potential conflicts of interest are appropriately managed. These are formally described in the Company's Conflicts of Interest Policy.

The Board is ultimately accountable to ensure the effective implementation of the risk management framework, which the Board reviews and approves at least annually. The Risk Committee is a committee of the Board and assists the Board by providing leadership, direction and oversight with regard to the risk management framework and other risk matters. To this end, any changes to the framework and key risk reports are reviewed and approved by the Risk Committee. Any matters considered significant are escalated to the Board, in line with escalation procedures formalised in the Company's Risk Management Policy.

The risk management function, led by the Group Chief Risk Officer ("CRO"), supports the Board and its Committees in discharging their risk management-related responsibilities. The risk management function also provides challenge to the business consistent with the three lines of defence risk governance model outlined above.

The risk management framework includes the following overarching components:

- Risk strategy and appetite, aligned to the Company's business strategy;
- Risk tolerances, limits and triggers; and
- Risk management policies and ongoing processes to identify, measure, monitor, manage and report risk.

The material risks addressed by the risk management framework include:

- Market Risk;
- Insurance Risk:
- Credit Risk;
- Operational Risk;
- Liquidity Risk;
- Group Risk;



- Strategic Risk; and
- Sustainability Risk.

The risk management framework addresses both existing and emerging risks and includes the following key risk management tools:

- Risk and Control Self-Assessment ("RCSA");
- Event and Issue Management;
- Risk Reviews;
- Stress and Scenario Testing;
- Capital and Liquidity Projections; and
- Emerging Risk Analysis.

A period of integration is typically required in order that the risk management framework can be embedded for newly acquired businesses.

At least annually, the Company carries out a Group Solvency Self-Assessment and a Commercial Insurer Solvency Self-Assessment. These processes include stress and scenario testing and forward-looking projections of the capital position of the Group. The results of the exercise are used to review the appropriateness of the Company's capital planning and management actions available to reduce mitigate risk, as well as to feed back into review of the risk management framework itself.

b. Market Risk

Market risk is the risk of loss or other adverse impact on the Group arising from movements in markets. The principal exposures of the Group are to interest rates, credit spreads, foreign exchange rates (currency risk) and inflation rates.

Interest Rate Risk

Movements in interest rates impact the value of fixed interest assets, policyholder liabilities and associated regulatory capital requirements. The Group mitigates this risk by holding assets (including derivatives) with a slightly greater sensitivity to interest rate movements than the policyholder liabilities. This approach acts to protect Monument Re from the consequential changes to regulatory capital requirements resulting from interest rate movements. Monument Re manages its interest rate exposures in accordance with its investment and hedging policies that have strict tolerances, applied across the interest rate curve, which are monitored against the benchmark derived for each sub-portfolio.

Sensitivities (€'000)	Net Assets Delta	Description
Interest Rate Up Risk	(77,620)	100 basis points parallel shift up in interest rates
Interest Rate Down Risk	91,320	100 basis points parallel shift down in interest rates

Credit Spread Risk

At 31st December 2020, Monument Re had a EUR 4,126.4 million portfolio of fixed income and mortgage fund investments. Movements in spreads impact the market value of these fixed



interest assets. At 31st December 2020, a 50 basis point increase in spreads reduces net assets by EUR 42.4 million.

Currency risk

The Group recognises two forms of currency risk:

- Currency risk where there is a mismatch between assets and liabilities by currency ('Currency Mismatch Risk'). The Company has very low risk appetite for this risk and mitigates currency risk by matching policyholder liabilities with assets denominated in the same currency or hedged back to the same currency as the liabilities; and
- Reporting risk when translating the financial results into the reporting currency, EUR ('Currency Translation Risk').

At 31st December 2020, the Company had limited exposure to Currency Mismatch Risk. However, the Company does have exposure to Currency Translation Risk as a result of holding surplus assets, mainly in GBP and USD. The Company's main exposures to Currency Translation Risk are given below:

- A 10% appreciation in EUR relative to USD would reduce the Company's net assets by EUR 15.5m (USD 21.0m).
- A 10% appreciation in EUR relative to GBP would reduce the Company's net assets by EUR 54.7m (GBP 54.3m).
- A 10% appreciation in EUR relative to SEK would reduce the Company's net assets by EUR 2.4m (SEK 24.8m).
- A 10% appreciation in EUR relative to NOK would reduce the Company's net assets by EUR 1.2m (NOK 12.1m).
- A 10% appreciation in EUR relative to DKK would reduce the Company's net assets by EUR 0.6m (DKK 4.5m).

Conversely, the impact of a depreciation would cause an equal but opposite change in the Company's net assets.

Inflation rate risk

The Group is exposed to inflation rates being higher than expected, in particular wage inflation. The impact of a 1% increase in expense inflation would reduce the Company's net assets by EUR 22.7 million.

Equity risk

The Company has indirect exposure to equity risk through unit-linked policies where the investor bears the investment risk. This exposure arises because fund charges, a source of income for the Company, depend on future performance of the unit-linked funds. These funds are typically invested in a mixture of asset classes, including equities. At the reporting date, the impact of a 20% fall in equity prices would reduce net assets by EUR 5.5 million. This allows for the equity hedges that were in place at the reporting date.

c. Insurance Risk

Insurance risk is the risk of loss or other adverse impact on the Group arising from unexpected fluctuations in the timing, frequency or severity of insured events, or timing and amount of claim settlements and expenses.



The insurance technical provisions are sensitive to the key assumptions set out in Note 14. The sensitivity of certain variables like legislative change, uncertainty in the estimation process, etc., is not possible to quantify. Furthermore, because of delays that arise between occurrence of a claim and its subsequent notification and eventual settlement, the outstanding claim provisions are not known with certainty at the balance sheet date.

Consequently, the ultimate liabilities will vary, possibly materially, as a result of subsequent developments. Differences resulting from reassessment of the ultimate liabilities are recognised in subsequent periods' Consolidated Financial Statements.

The Group has a large and diversified insurance portfolio. Individual sums assured are limited by product type, and reinsurance is used to further mitigate insurance concentration risk.

The table below shows the impact on net assets for a number of relevant insurance risks, allowing for reinsurance covers in place at the reporting date.

Sensitivities (€'000)	Net Assets Delta	Description
Unemployment and Sickness Risk	(280)	A 35% increase in morbidity rates in year 1 followed by a 25% increase in years 2+, and a 20% decrease in recovery rates; and A 40% increase in claim frequencies for one year followed by a 20% increase in claim frequencies for a further year, and a 20% decrease to claim termination rates
Mass Lapse Risk	(330)	An immediate 20% lapse of policies in-force. Expenses are assumed to reduce in line with policies in force
Lapse Down (Guaranteed Savings)	(2,400)	A permanent 10% decrease in lapse rates for guaranteed savings business
Non-Annuitant Mortality	(20,200)	Increase in mortality for non-annuitants by 5%
Annuitant Mortality Improvements	(43,000)	Annuitant mortality improvements multiplied by 125%
Expense Risk	(22,730)	A permanent 10% increase in expenses

The above stresses have been performed assuming contract boundaries apply.

The financial impact of a pandemic on the Company is sensitive to the age profile of excess deaths, due to opposing financial impacts on the Company's protection and annuity business. Covid-19 excess deaths in 2020 were substantially weighted towards older ages resulting in a benign overall financial impact on the Company from Covid-19.

d. Credit Risk

Credit risk is the risk of loss or other adverse impact on the Group arising from one party to a financial instrument failing to discharge an obligation. The credit risk exposures of the Group at 31st December 2020 are:

- Liquidity funds and cash deposited with banks;
- Amounts due from bond issuers;
- Deposits with ceding undertakings; and



Amounts due from reinsurers in respect of claims already paid.

The Group manages the levels of credit risk it accepts by imposing minimum credit ratings for investment counterparties, and concentration limits to avoid overexposure to any investment counterparty, and limits in respect of reinsurance counterparty risk.

The risk of changes in the credit standing of counterparties (e.g. downgrades for rated counterparties) is an aspect of credit risk. Credit investments are also typically exposed to the risk of changes in market value arising from market movements, which may or may not be related to changes in the market's perception of the creditworthiness of the counterparty. This is considered under Market Risk below.

The following table provides information regarding credit risk exposure of financial instruments within the Group at 31st December 2020 and 2019 by classifying them according to external credit ratings (except as noted in footnote 2 below).

	AAA	AA	А	ВВВ	ВВ	В	Not rated	Total ⁽¹⁾
December 31, 2020	€'000	€'000	€'000	€'000	€'000	€'000	€'000	€'000
Financial instrumen	ts:							
Debt securities and other fixed income								
securities	254,678	296,261	155,449	275,121	12,325	87	10,339	1,004,259
Equity mutual funds	_	_	_	_	_	_	76,887	76,887
Residential mortgage funds ⁽²⁾	_	100,343	_	_	_	_	_	100,343
Loans and receivables	_	17,769	_	_	_	_	_	17,769
Term deposit	_	_	5,006	_	_	_	_	5,006
Infrastructure debt	_	_	_	_	_	_	11,700	11,700
Private credit funds	_	_	_	_	_	_	12,076	12,076
Alternative funds	_	_	_	_	_	_	25,000	25,000
Derivatives	_	3,118	(2,219)	780	_	_	_	1,679
Other	_	_	_	_		. –	491	491
Total	254,678	417,491	158,236	275,901	12,325	87	136,492	1,255,210

⁽¹⁾ The financial instruments at 31st December 2020 above exclude policyholder loans of EUR 11.6 million.

⁽²⁾ The rating represents an assigned internal rating as stated in the Group Investment Policy. The rating is determined based on input from the investment manager and Management's knowledge and expertise.



€'000	AA €'000	A €'000	BBB €'000	BB €'000	rated €'000	Total ⁽¹⁾ €'000
266,414	192,251	129,436	232,547	15,657	19,141	855,446
_	_	_	_	_	91,123	91,123
_	69,618	_	_	_	_	69,618
_	22,120	_	_	_	_	22,120
_	_	8,593	_	_	_	8,593
_	_	_	_	_	5,568	5,568
(7,153)	1,265	235	(229)	_	_	(5,882)
_	_	_	_		472	472
259,261	285,254	138,264	232,318	15,657	116,304	1,047,058
	266,414 — — — — — (7,153) —	266,414 192,251 69,618 - 22,120 (7,153) 1,265 	266,414 192,251 129,436 69,618 22,120 8,593 (7,153) 1,265 235	266,414 192,251 129,436 232,547 — — — — 69,618 — — — 22,120 — — — — 8,593 — — — — — (7,153) 1,265 235 (229) — — — —	266,414 192,251 129,436 232,547 15,657 — — — — — 69,618 — — — — 22,120 — — — — — 8,593 — — — — — — — (7,153) 1,265 235 (229) — — — — — —	266,414 192,251 129,436 232,547 15,657 19,141 — — — — 91,123 — 69,618 — — — — — 22,120 — — — — — — 8,593 — — — — — — — — — 5,568 (7,153) 1,265 235 (229) — — 472 — — — — — — 472

⁽¹⁾ The financial instruments at 31st December 2019 above exclude policyholder loans of EUR 10.9 million.

Reinsurance is used to manage insurance risk. This does not, however, discharge the Group's liability as primary insurer. If a reinsurer fails to pay a claim, the Group remains liable for the payment to the policyholder. Management assesses the creditworthiness of all the Group's reinsurers on a periodic basis.

Certain subsidiaries within the Group are also exposed to credit risk on its insurance policies for which premiums are collected by monthly direct debit. This risk is accepted as part of the normal business practice of collecting premiums by monthly direct debits. No debtors were past due at 31st December 2020.

e. Operational Risk

Operational risk is the risk of loss or other adverse impact on the Group arising from inadequate or failed internal processes, personnel or systems or external. Operational risks include, inter alia, outsourcing arrangements to external providers, information systems (including information and cyber security), legal, compliance, regulatory, fraud and people risks. The main operational risks of the Group are:

- The risk of the inability to protect customer and Group data from unauthorised access, use and disclosure from, for example, a cyber-security incident;
- The risk of exposing the Group to overseas taxation through the creation of a Permanent Establishment ("PE") outside Bermuda; and
- The risk of financial or reputational loss from the failure/non-performance of outsourcing/ third party arrangements.

⁽²⁾ The rating represents an assigned internal rating as stated in the Group Investment Policy. The rating is determined based on input from the investment manager and Management's knowledge and expertise.



The Company's risk management framework provides for the timely identification, measurement, monitoring and control of operational risk. The Company has in place a tested business continuity plan and a cyber insurance policy.

f. Liquidity Risk

Liquidity risk is the risk of loss or other adverse impact on the Group arising from insufficient liquidity resources being available to meet obligations as they fall due. The main liquidity risks facing the Group are obligations to:

- pay policyholder claims and expenses; and
- meet derivative margin and reinsurance collateral requirements.

These risks are mitigated by cash holdings and highly liquid investments held in accordance with the Group's Liquidity Framework. The Liquidity Framework requires a forward-looking assessment of liquidity requirements, including those arising from derivative margin and reinsurance collateral mechanisms, and maintenance of a liquidity buffer to cover severe market and demographic stress. Further details of the Group's exposure to derivatives at 31st December 2020 is provided in Note 9.

Analysis of contract liabilities maturities

The maturities of the Company's contract liabilities for the years ended 31st December 2020 and 2019 are shown below. Cash flows assume the application of contract boundaries and are gross of reinsurance.

For the year ended 31 st December 2020	Premiums	Claims	Expenses	Total
Maturities	€'000	€'000	€'000	€'000
Less than 1 year	(146,315)	418,112	23,781	295,578
1-2 years	(135,076)	375,453	18,623	259,000
2-3 years	(124,250)	354,772	19,026	249,549
3-4 years	(113,965)	338,055	16,196	240,287
Over 5 years	(854,836)	3,373,294	110,941	2,629,399
Total	(1,374,442)	4,859,687	188,568	3,673,812

For the year ended 31 st December 2019	Premiums	Claims	Expenses	Total
Maturities	€'000	€'000	€'000	€'000
Less than 1 year	(29,167)	98,514	21,335	90,682
1-2 years	(24,036)	69,327	18,748	64,039
2-3 years	(19,879)	59,034	16,230	55,385
3-4 years	(16,326)	56,886	14,032	54,592
Over 5 years	(56,343)	779,900	82,974	806,531
Total	(145,751)	1,063,661	153,319	1,071,229



g. Group Risk

Group risk is the risk of loss or other adverse impact on the Group arising from financial or non-financial relationships between entities within the Group. This includes reputational, contagion, accumulation, concentration and intra-group transactions risk.

Risk reporting at Group level mitigates the risk of unidentified risk accumulations or concentrations. Significant commonality of Board composition mitigates the risk of lack of awareness or communication of activity in different parts of the Group. Intra-group transaction risks are mitigated by close scrutiny of intra-group transactions including external specialist input where appropriate. Conflicts are managed in accordance with the Group's conflicts of interest policy.

h. Strategic Risk

Strategic risk is the risk of loss or other adverse impact on the Group arising from failing to identify and react appropriately to opportunities and/or threats arising from changes in the market, some of which may emerge over a number of years.

The Group includes solvency and financial condition risk within strategic risk, given the importance of the group's solvency position to the achievement of the Group's objectives.

The nature of the Group's operations within the EU means that different regulatory capital regimes apply to subsidiaries subject to the Solvency II Framework Directive as adopted by local regulators. This requires the Group to operate a robust capital management framework to ensure applicable regulatory requirements and stakeholder expectations are met.

The Company maintains sufficient equity shareholders' funds to meet the regulatory capital requirements of the business. The Company is licensed by the BMA as a Class E long-term insurer and is subject to the Insurance Act 1978, as amended (Bermuda Insurance Act) and regulations promulgated thereunder. The BMA also acts as the Insurance Group regulatory supervisor. The BMA has integrated the EBS framework into the determination of Bermuda Solvency and Capital Requirement ("BSCR"). The European Commission has granted the BMA's regulatory regime for reinsurance, group solvency calculation and group supervision full equivalence to the European Union's Directive (2009/138/EC, or "Solvency II"). Under the Bermuda Insurance Act, the Company is required to maintain statutory capital and surplus to meet the Minimum Margin of Solvency ("MSM") which is equal to the greater of USD 8 million (EUR 6.5 million) or 2% of the first USD 500 million of Statutory Financial Statements ("SFS") assets plus 1.5% of SFS assets above USD 500 million (EUR 407 million), subject to a floor of 25% of the Enhanced Capital Ratio ("ECR").

As an insurance group, the Company must ensure that the value of the insurance group's total statutory economic capital and surplus, calculated in accordance with Schedule XIV of the Insurance (Prudential Standards) (Insurance Group Solvency Requirement) Rules 2011, exceeds the aggregate of:

- the aggregate MSM of each qualifying member of the Group controlled by the parent company; and
- the parent company's percentage shareholding in the member multiplied by the member's MSM, where the parent company exercises significant influence over a member of the group but does not control the member.

There were no breaches of the regulatory capital requirements during the financial period.



Further key strategic risks for the Group are:

- Future transactions significantly underperform, or the Group is not successful in making future acquisitions;
- Regulatory, legal and fiscal risk exposure from potential changes in the regulatory, legal and fiscal environment in which the company operates.

i. Sustainability Risk

Sustainability risk is the risk of loss or other adverse impact on the Group arising from ESG risks, or the risk of adverse social or environmental externalities arising from the activities of the Group.

The Group's Investment Policy establishes limits in respect of ESG criteria and the composition of the Company's asset portfolio is monitored relative to those limits on an ongoing basis. The Company maintains a diversified investment portfolio and monitors a range of sustainability risks via its Emerging Risks Forum.

The Group promotes corporate social responsibility, and community investment.

2. Business Combinations

During the third quarter of 2020, the Group completed the acquisition of Monument Assurance Services Luxembourg.

On 4th June 2020, following receipt of regulatory approval, Monument Re completed the acquisition of Cattolica Life DAC (subsequently renamed Omega Life DAC) from Cattolica Assicurazioni. Cattolica Life portfolio consists of unit-linked savings products.

On 27th May, 2020, following receipt of regulatory approval, Monument Re completed the acquisition of GreyCastle Holdings Ltd. (subsequently renamed Monument Holdings Limited) and its subsidiaries, GreyCastle Life Reinsurance (SAC) Ltd (subsequently renamed Monument Segregated Account Company Limited,"MSAC") and GreyCastle Services (subsequently renamed Monument Re Services (UK) Ltd). MSAC is a life reinsurer domiciled in Bermuda focused on managing a portfolio of annuity and life risks.

Combined, these transactions have led to a bargain purchase gain of EUR 278.4 million recognised directly in the Statement of Comprehensive Income for the year ended 31st December 2020.

In 2019, Monument Re completed the acquisitions of Inora Life Designated Activity Company ("Inora"), Nordben Life and Pension Insurance Co. Limited ("Nordben"), and Robein Leven N.V. and its subsidiaries ("Robein Leven"), which resulted in a bargain purchase gain of EUR 21.1 million.

3. Portfolio Transfer

Effective 30th November 2020, following receipt of regulatory approval, Monument Re completed the acquisition of a portfolio of unit-linked international portfolio bond policies from Zurich Life Assurance plc. In accordance with the approval of the Irish High Court, the portfolio was transferred, as of 30th November 2020, to Monument Life Insurance DAC ("MLIDAC") with unchanged terms and conditions for policyholders.

On 7th September 2020, following receipt of regulatory approval, Monument Re completed the acquisition of a portfolio of Irish annuities from Rothesay Life Plc. ("Rothesay portfolio acquisition"). The acquisition was initially structured as reinsurance to Monument Re, followed by a Part VII transfer of the portfolio to MLIDAC.



In 2019, Monument Re acquired a closed book of life business from Curalia OVV, a Belgian mutual insurance company, a run-off portfolio of traditional life and credit life business from Alpha Insurance SA, a Belgian composite insurance company, and a run-off portfolio of linked and traditional business from MetLife Europe d.a.c. ("MetLife").

4. Gross Premiums Written

a. Gross Premiums Written

Gross premiums written consist of:

	Year Ended 31 st December	Year Ended 31 st December
	2020	2019
	€'000	€'000
Direct insurance	30,767	511,499
Assumed insurance	70,401	9,640
Gross premiums written	101,168	521,139

The decrease in direct gross premiums written for the year ended 31st December 2020 compared to the year ended 31st December 2019 was driven primarily by the portfolio transfers in 2019, described in Note 3. The direct non participating regular premiums for the year ended 31st December 2020 reflect recurring premiums across a number of portfolios.

Assumed premiums for the year ended 31st December 2020 are driven by the acquisition of MSAC. The assumed premiums for the year ended 31st December 2019 consist of EUR 144.9 million related to the Rothesay portfolio acquisition, partially offset by the return of reinsurance premiums to MetLife. The MetLife return premiums relate to the reinsurance that was in place until the effective date of the portfolio transfer and premiums related to the portfolio transfer are shown in direct non participating annuity business in the table below. This business was transferred from MetLife to MLIDAC in Ireland in 2019 following receipt of court approvals. See also Note 9.b for a discussion of deposits with ceding undertakings related to the MetLife transaction and Note 14 for a discussion of claims recorded in connection with these transactions.



Gross premiums written consist of:

	Year Ended	Year Ended
	31 st December	31 st December
	2020	2019
	€'000	€'000
<u>Direct Non Participating Premiums</u>		
Recurring Premiums		
PPI - Designated as General Business	16,885	21,366
PPI - Designated as Life	5,545	7,614
Savings and Guarantees	3,723	180
Protection	1,592	3,633
	27,745	32,793
Premiums Acquired During the Year		
Savings and Guarantees	_	237,215
Annuities	_	230,146
Protection	_	9,079
	_	476,440
	27,745	509,233
Direct Participating Premiums		
Recurring Premiums		
Protection	3,022	1,255
Savings and Guarantees	_	1,011
	3,022	2,266
Assumed Non Participating Premiums		
Recurring Premiums		
Annuities	41,959	_
Protection	28,442	(1,857)
	70,401	(1,857)
Premiums Acquired During the Year		
Annuities	_	11,497
	_	11,497
Net premiums written	101,168	521,139



b. Geographical Analysis Premium

Gross premiums written relate to the following countries:

	Year Ended 31 st December	Year Ended 31 st December
	2020	2019
	€'000	€'000
United Kingdom	85,292	29,565
Ireland	3,700	145,044
Belgium	3,680	246,623
France	3,440	_
Other	3,077	5,100
Italy	1,264	1,248
Spain	715	42,903
Greece		50,656
Gross premiums written	101,168	521,139



5. Investment Return

	Year Ended 31 st December	Year Ended 31 st December
	2020	2019
	€'000	€'000
(a) Technical Account - General Business		
Investment income		
Income on financial assets at fair value through profit and		
loss	152	276
Losses on realisation of investments	(158)	(22)
	(6)	254
Net unrealised gains and losses on investments	59	(64)
Investment expenses and charges		
Investment management expenses	(1)	(7)
Net investment return - General Business	52	183
(b) Technical Account - Long-term Business		
Investment income		
Income on financial assets at fair value through profit and		
loss	41,598	17,026
Gains on realisation of investments	25,344	37,926
	66,942	54,952
Net unrealised losses on investments	(4,224)	(98)
Income from deposits with ceding undertakings	167,859	11,877
Investment expenses and charges		
Investment management expenses	(5,096)	(4,014)
Net investment return - Long-term Business	225,481	62,717
(c) Non-technical Account		
Investment income		
Income on financial assets at fair value through profit and		
loss	2,426	1,343
	2,426	1,343
Net unrealised gains and losses on investments	3,448	4
Investment expenses and charges		
Investment management expenses	(418)	(482)
Net investment return - Non-technical account	5,456	865
Net investment return	230,989	63,765



6. Operating Expenses

a. Operating Expenses

	Year Ended 31 st December	Year Ended 31 st December
	2020	2019
	€'000	€'000
Administrative expenses	95,166	41,298
Reinsurance commission and profit participation	8,959	14,416
Operating expenses	104,125	55,714

The increase in operating expenses was driven by the inclusion of operating expenses for the entities acquired in 2020.

b. Key Management Compensation

Key management includes the Directors and members of senior management. The compensation paid or payable to key management for employee services included in 'Operating expenses' for the year ended December 31, 2020 and 2019 was EUR 22.4 million and EUR 5.8 million, respectively.

The Company operates a long-term incentive plan (LTIP) designed to recognise transactions that demonstrate the emergence of anticipated value. The Company awards a portion of the value generated to key executives involved in delivering the transaction and in the ongoing management of the associated business. The value assessment takes account of the risks and rewards of the transaction. The experience assumed in pricing is tested over a four year period with phased payments to participants if the experience emerges in line with assumptions with 25% (end of year 2), 35% (end of year 3) and 40% (end of year 4).



c. Auditors' Remuneration

The auditors' remuneration included in 'Operating expenses' for the years ended 31st December 2020 and 2019 was as follows:

	Year Ended 31 st December 2020 €'000	Year Ended 31 st December 2019 €'000
Fees related to the audit of		
- The consolidated financial statements	422	228
- The Company's subsidiaries	1,284	841
Fees related to audit	1,706	1,069
Fees related to other assurance services	152	432
Total	1,858	1,501

7. Taxation

a. Tax on Profit on Ordinary Activities

	Year Ended 31 st December	Year Ended 31 st December
	2020	2019
	€'000	€'000
Current Tax		
Corporation tax expense /(benefit) on profit for the financial year	(999)	737
Loss carryforwards	_	_
Adjustment in respect of prior financial years	91	125
Current tax expense/(benefit) for the financial year	(908)	862
Deferred Tax		
Origination and reversal of timing differences	(642)	114
Deferred tax charge for the year	(1,031)	(1,534)
Tax expense/(benefit) on profit on ordinary activities	(2,581)	(558)



b. Reconciliation of Tax Expense

Tax assessed for the years ended 31st December 2020 and 2019 is higher than the standard rate of corporation tax in Bermuda of 0%. The differences are as follows:

	Year Ended 31 st December	Year Ended 31 st December
	2020	2019
	€′000	€′000
Profit on ordinary activities before tax	472,962	41,438
Standard tax rate for Bermuda	0%	0%
Profit on ordinary activities before tax multiplied by the standard rate of tax for Bermuda	_	_
Effect of:		
Foreign taxes at local expected tax rates	(609)	2,826
Loss carryforwards	(1,058)	(1,130)
Expenses not deductible for tax purposes	2,206	21
Deductions allowable for tax purposes	(1,537)	(999)
Income tax withheld	_	_
FX movements	_	12
Adjustment in respect of prior financial years	90	132
Current tax expense/(benefit) for the year	(908)	862

The standard rate of tax in Republic of Ireland, Belgium, Luxembourg, Italy and Netherlands was 12.5%, 25%, 27.11%, 30.82% and 25%, respectively, for the year ended 31st December 2020. The standard rate of tax in Republic of Ireland, Belgium, Luxembourg, Italy and Netherlands was 12.5%, 29.58%, 26.1%, 30.82% and 25%, respectively, for the year ended 31st December 2019.

c. Deferred Tax

The provision for deferred taxation included in 'Other creditors including taxation and social security' in the Consolidated Statements of Financial Position at 31st December 2020 and 2019 is as follows:

	Year Ended 31 December 2020	Year Ended 31 December 2019
	€′000	€′000
Deferred tax acquired on business combinations	3,684	6,286
Deferred tax	3,684	6,286

The enacted tax rates related to the releases of the deferred tax balance are expected to be 12.5% for Ireland, 30.82% in Italy and 25% in the Netherlands. Of the deferred tax in the table above, EUR 0.3 million is expected to be released in 2021.



8. Investments in Group Undertakings

Set out below are the Company' investments in the primary regulated entities at 31st December 2020. All subsidiaries set out below are included in the consolidation.

Subsidiary undertakings	Country of Incorporation	Principal activity	Class of shares held	Percentage of nominal value and voting rights
Monument Life Insurance DAC ("MLIDAC")	Republic of Ireland	Life Assurance	Ordinary	100%
Monument Assurance Belgium N.V. ("MAB")	Belgium	Life Assurance	Ordinary	100%
Monument Assurance Luxembourg S.A. ("MAL")	Luxembourg	Life Assurance	Ordinary	100%
Robein Leven NV	Netherlands	Life Assurance	Ordinary	100%
Nordben Life and Pension Insurance Co. Limited	Guernsey	Life Assurance	Ordinary	100%
Monument Re (SAC) Ltd. ("MSAC")	Bermuda	Life Assurance	Ordinary	100%



9. Financial Instruments

a. Financial Assets

The carrying values of financial assets included in 'Other financial investments', 'Deposits with ceding undertakings' and 'Assets covering unit-linked liabilities' in the Company's Consolidated Statements of Financial Position at 31st December 2020 and 2019 were as follows:

	31 st December 2020	31 st December 2019
	€′000	€′000
Held at fair value through profit and loss		
Debt securities and other fixed income		
securities	1,004,259	855,446
Equity mutual funds	76,887	91,123
Residential mortgage funds	100,343	69,618
Loans and receivables	17,769	22,120
Policy loans	11,569	10,877
Term deposits	5,006	8,593
Infrastructure debt	11,700	_
Private credit funds	12,076	_
Alternative funds	25,000	_
Fixed income mutual funds	_	5,568
Derivatives	1,679	(5,882)
Other	491	472
Other financial investments	1,266,779	1,057,935
Deposits with ceding undertakings	2,955,259	_
Assets covering unit-linked liabilities ⁽¹⁾	1,367,272	947,073

⁽¹⁾ Excludes assets under the funds held agreement with MetLife (see Note 9.b below).



b. Deposits with Ceding Undertakings

At 31st December 2020, with respect to funds withheld, the Company's Consolidated Statement of Financial Position included within 'Investments – Deposits with ceding undertakings' financial assets of EUR 2,955.3 million related to the traditional business acquired during 2020 and within 'Assets covering unit-linked liabilities' financial assets of EUR 36.7 million (2019: EUR 40.2 million) related to unit-linked contracts. During the first quarter of 2020, the asset related to unit-linked contracts transferred to the Company's subsidiary Monument Life Insurance DAC as part of the completion of the MetLife transaction entered into in 2018.

c. Fair Value Hierarchy

The table below analyses financial instruments carried at fair value by valuation method. The different levels have been defined as follows:

- Level 1 Quoted prices in an active market; the investments in this category generally include
 equities listed on a major exchange, government issued bonds, government sponsored or
 government agency issued bonds; government sponsored enterprises bonds, supranational and
 corporate bonds for which quoted prices in active markets are available;
- Level 2 Recent transactions of an identical asset if there is unavailability of quoted prices; the
 investments in this category generally include government issued bonds, government sponsored
 or government agency issued bonds; government sponsored enterprises bonds, supranational
 and corporate bonds, certain loans and term deposits; and
- Level 3 Use of a valuation technique if there is no active market or other transactions which are
 a good estimate of fair value; the investments in this category include residential mortgage
 funds, policyholder loans, certain fixed income funds and derivatives.



	Level 1	Level 2	Level 3	Total
31 st December 2020	€′000	€′000	€′000	€′000
Debt securities and other fixed income				
securities	438,067	566,192	_	1,004,259
Equity mutual funds	76,887	_	_	76,887
Residential mortgage fund	_	_	100,343	100,343
Loans	_	_	17,769	17,769
Policyholder loans	_	_	11,569	11,569
Term deposit	_	5,006	_	5,006
Infrastructure debt	_	_	11,700	11,700
Private credit funds	_	_	12,076	12,076
Alternative funds	_	_	25,000	25,000
Derivative asset	_	_	51,072	51,072
Other	_	491	_	491
Derivative liability	_	_	(49,393)	(49,393)
Other financial investments	514,954	571,689	180,136	1,266,779
Deposits with ceding undertakings	_	2,955,259	_	2,955,259
Assets covering unit-linked liabilities ⁽¹⁾	896,633	393,393	71,635	1,361,661
Financial Liabilities	(896,633)	(393,393)	(71,635)	(1,361,661)

⁽¹⁾ Assets covering unit-linked liabilities in the table above exclude assets held by a ceding undertaking of EUR 36.7 million (see Note 9.b) and cash of 5.6 million.



	Level 1	Level 2	Level 3	Total
31 st December 2019	€′000	€′000	€′000	€′000
Debt securities and other fixed				
income securities	423,508	431,938	_	855,446
Equity mutual funds	_	91,123	_	91,123
Residential mortgage fund	_	_	69,618	69,618
Loans	_	22,120	_	22,120
Policyholder loans	_	_	10,877	10,877
Term deposit	_	8,593	_	8,593
Fixed income mutual funds	_	5,568	_	5,568
Derivative asset	_	_	2,524	2,524
Other	_	472	_	472
Derivative liability	_	_	(8,406)	(8,406)
Other financial investments	423,508	559,814	74,613	1,057,935
Assets covering unit-linked				
liabilities ⁽¹⁾	65,282	830,913	50,878	947,073
Financial Liabilities	(65,282)	(830,913)	(50,878)	(947,073)

⁽¹⁾ Assets covering unit-linked liabilities in the table above exclude assets held by a ceding undertaking of EUR 40.2 million (see Note 9.b).

The Company determines fair value based on the following methods of valuation and assumptions:

- Debt securities and other fixed income securities Securities that are actively traded are priced based on quoted market prices. Other fixed income securities are priced by independent pricing services. The independent pricing services use actual transaction prices for securities that have been actively traded. For securities that have not been actively traded, each pricing source has its own proprietary method to determine the fair value. For Level 2 assets these include index pricing for identical assets.
- Residential mortgage fund The net asset value of the fund is provided on a monthly basis.
- Fixed Income mutual funds and equity mutual funds The funds that are actively traded and quoted prices are available are included in Level 1. The assets included in Level 2 reflect investments in publicly traded funds.
- Loans Mortgage loans and other loans are valued using the prevailing risk-free market interest
 rate for the remaining term, plus credit and liquidity surcharges. In the absence of recent
 observable market transactions and an illiquid market, the use of a discounted cash flow
 method to estimate the fair value has been used and are included in Level 3.
- Policyholder loans Policy loans represent partial surrenders where the policyholder has surrendered a portion of the their policy and are valued based on an assessment of cash flows required to satisfy future obligations, discounted at the risk free curves provided by the Bermuda Monetary Authority. The currency of the curve is represented by the currency of the policyholder liabilities.
- *Term deposits* Term deposits are valued using the prevailing risk-free market interest rate for the remaining term, plus credit and liquidity surcharges.



- Infrastructure debt, private credit and alternative funds These funds are not traded in an active market and have been classified as Level 3 investments.
- Derivatives The Company's derivatives included in Level 3 are valued based on counterparty bank's internal models.
- Deposits with ceding undertakings The underlying investments are managed directly and predominantly represent actively traded bonds.
- Assets covering unit-linked liabilities and financial liabilities The assets include investments in
 publicly traded funds, shares and debt securities for which quoted prices are available and
 unquoted debt securities and investments in funds. The liabilities reflect the value of these
 assets.

To validate prices, the Company compares the fair value estimates to its knowledge of the current market and will investigate prices that it considers not to be representative of fair value.

d. Financial Liabilities

The fair value of financial liabilities related to the unit-linked contracts of EUR 1,404.0 million (2019: EUR 987.2 million) is equivalent to the amount payable under the contract, based on the current asset value. This includes liabilities associated with a funds withheld agreement of EUR 36.1 million (2019: 39.7 million).

10. Assets covering Unit-linked Liabilities

Assets covering unit-linked liabilities relate to unit-linked investment contracts.

At 31st December 2020, the total balance of EUR 1,404.0 million (2019: EUR 987.2 million) includes assets on a funds withheld basis of EUR 36.7 million (2019: EUR 40.2 million; see also Note 9.b for further information related to this asset).

An analysis of financial assets covering unit-linked liabilities is included in Note 9 above.

11. Intangible Assets

During 2020, the Group determined that Value-In-Force ("VIF") of newly acquired unit-linked investment business has been treated incorrectly when the value is negative (i.e., an asset or "AVIF"). Under UK GAAP, if the VIF related to unit-linked investment products is negative, an intangible asset should be recognized at its fair value on the acquisition date, rather than offset against technical provisions. Such intangible asset is subject to amortization based on the expected run-off of the unit-linked assets, which is dependent on the lapse rate assumed on the acquisition date.

The Group reversed the AVIF together with any related balances and recorded the intangible assets at its fair value on acquisition, reduced by amortisation. The Consolidated Statement of Comprehensive Income for the year ended 31^{st} December 2020 was adjusted to reflect the reversal of change in AVIF and amortization expense. For the comparative information, only the balance sheet positions were reclassified as the Income Statement impact was deemed immaterial. As a result, the cumulative impact of ξ 603 thousand is included in the Consolidated Statement of Comprehensive Income for the year ended 31^{st} December 2020. The following table details the impact of the reclassifications on the Consolidated Balance Sheets (in ξ m).



	31 st December 2019		
Balance Sheet Impact	Restated	Adjustment	Previously reported
	€m	€m	€m
Reinsurers' share of technical provisions	104	9	95
Intangible assets	16	16	_
Total Assets	2,517	25	2,492
Technical provisions	1,015	25	991
Total Liabilities	2,237	25	2,212
Retained earnings	117	_	117
Equity	279	_	279

The profit on ordinary activities after tax for the year ended 31st December 2020 includes a reversal of change in reserves of EUR 3.3 million and intangible amortization of EUR 0.9 million.

The movement in the intangible assets for the year ended 31st December 2020 is as follows:

	31 st December
	2020
	€′000
Balance at 1 st January	15,846
Amortisation expense (1)	905
Balance at 31 st December	14,941

⁽¹⁾ The amortisation expense, included in Operating expenses, consists of the amortisation expense of EUR 1.5 million offset by the cumulative impact of the reversal related to prior years of EUR 0.6 million, as discussed above.

The carrying amount and accumulated amortisation of the intangible assets at 31^{st} December 2020 were as follows:

	31 st December
	2020
	€′000
Intangible assets subject to amortisation	
Cost	18,270
Accumulated amortisation	3,329
Carrying Value	14,941



12. Debtors

	31 st December 2020 €′000	31 st December 2019 €′000
Debtors		
Debtors arising out of direct insurance operations		
Policyholders	1,577	2,253
Debtors arising out of reinsurance operations	25,372	1,960
Other debtors including tax and social security		
Tax recoverable	9,216	7,322
Other debtors	5,699	10,929
Other debtors	14,915	18,251
Other Group companies ⁽¹⁾	453	31,077
Total debtors	42,317	53,541

⁽¹⁾ Relates to a receivable from the parent company Monument Finco Limited.

Funds due from policyholders relates to premiums collected for which cash is received one month in arrears by the Group.

Debtors arising out of reinsurance operations increased as a result of acquisitions in 2020.

The decrease in debtors arising from Other Group companies was due to a repayment of the debt by FINCO.

13. Equity Share Capital

	31 st December 2020	31 st December 2019
Authorised		
Ordinary shares at EUR 0.8734 each	150,000	150,000
	€′000	€′000
Allotted, called up and fully paid - presented as equity		
Ordinary shares at EUR 0.8734 each	52,491	52,491

During 2020, the Company received a capital contribution of EUR 376.8 million (2019: EUR 20.0 million) from the parent company.

Effective 11th January 2019, the Company redenominated its common shares from USD to EUR. The effect of the share redenomination was recorded in Foreign currency translation reserve.

At 31st December 2020 and 2019, there were 60.1 million issued ordinary shares. There is a single class of equity share. There are no restrictions on the distribution of dividends and the repayment of capital.



All shares carry equal voting rights and rank for dividends to the extent to which the total amount on each share is paid up.

14. Technical Provisions

The Company has determined UK GAAP liabilities to be equivalent to Bermudian Technical Provisions ("TP") which is given by the sum of BEL and a RM, as determined under the EBS regime.

The BEL is based on an assessment of cash flows required to satisfy insurance obligations. Best estimate corresponds to a probability-weighted average of future cash flows with an allowance, where applicable, for contract boundaries. The BEL is determined by discounting the best estimate cash flows at the risk free curves provided by the Bermuda Monetary Authority. The currency of the curve is represented by the currency of the policyholder liabilities.

The RM reflects uncertainty inherent in the best estimate cash flows. It follows a cost of capital approach, with a prescribed 6% cost of capital charge. It includes an allowance for insurance, operational and counterparty risk capital, projected over the contract period and discounted at risk-free. The risk-free curve used is given by the reporting currency, EUR.

The gross BEL and RM and net technical provisions at 31st December 2020 and 2019 were as follows:

	31 st December 2020 €'000	31 st December 2019 €'000 ⁽¹⁾
Best Estimate Liabilities (Gross)	3,358,047	1,000,541
Risk Margin	109,772	22,074
Technical Provisions (Gross)	3,467,819	1,022,615
Reinsurance Asset	(11,070)	(9,779)
Technical Provisions	3,456,749	1,012,836

⁽¹⁾ The balances for the year ended 31st December 2019 were restated to reflect the impact of an adjustment related to Asset Value-In-Force to correct the negative reserves pertaining to investment contracts. Refer to Note 11 for further details.

a. General Business Provision

The movement in provision for claims for the years ended 31st December 2020 and 2019 was as follows:



	Reinsurer's		
	Gross	Share	Net
	€′000	€′000	€′000
Balance at 1 st January 2020	7,454	_	7,454
Provision for claims acquired	3,986	_	3,986
Liabilities discharged in the year	(4,023)	_	(4,023)
Unwinding of discount rates	_	_	_
Changes in experience	8	_	8
Changes in assumptions	2,807	_	2,807
Other	(674)	_	(674)
Impact of FX	_	_	_
Balance at 31 st December 2020	9,558	_	9,558

	Reinsurer's		
	Gross	Share	Net
	€′000	€′000	€′000
Balance at 1 st January 2019	7,975	_	7,975
Provision for claims acquired	6,245	_	6,245
Liabilities discharged in the year	(6,764)	_	(6,764)
Unwinding of discount rates	8	_	8
Changes in experience	(474)	_	(474)
Changes in assumptions	86	_	86
Other	_	_	_
Impact of FX	378		378
Balance at 31 st December 2019	7,454		7,454

b. Long Term Business Provision

The movement in provision for claims for the years ended 31st December 2020 and 2019 was as follows:



		Reinsurer's	
	Gross	Share	Net
	€′000	€′000	€′000
Balance at 1 st January 2020 ⁽¹⁾	1,015,161	(9,779)	1,005,382
Long term technical provision acquired	2,442,736	73	2,442,809
Liabilities discharged in the year	(113,396)	(1,443)	(114,839)
Unwinding of discount rates	4,159	_	4,159
Changes in experience	7,019	_	7,019
Changes in assumptions	62,149	(1,235)	60,914
Guaranteed future bonuses (2)	68,429	_	68,429
Other	(17,476)	1,314	(16,162)
Impact of FX	(10,520)	<u> </u>	(10,520)
Balance at 31 st December 2020	3,458,261	(11,070)	3,447,191

⁽¹⁾ The balances for the year ended 31st December 2019 were restated to reflect the impact of an adjustment related to Asset Value-In-Force to correct the negative reserves pertaining to investment contracts. Refer to Note

(2) See Note 14.e for further details.

	Reinsurer's		
	Gross	Share	Net
	€′000	€′000	€′000
Balance at 1 st January 2019 ⁽¹⁾	297,064	(4,519)	292,545
Long term technical provision acquired	690,904	1	690,905
Liabilities discharged in the year	(114,126)	(1,159)	(115,285)
Unwinding of discount rates	1,633	_	1,633
Changes in experience	63,560	_	63,560
Changes in assumptions	43,179	_	43,179
Other	(151)	_	(151)
Impact of FX	8,511	_	8,511
Reclassification due to AVIF	24,587	(4,102)	20,485
Balance at 31 st December 2019	1,015,161	(9,779)	1,005,382

⁽¹⁾ The balances for the year ended 31st December 2019 were restated to reflect the impact of an adjustment related to Asset Value-In-Force to correct the negative reserves pertaining to investment contracts. Refer to Note 11 for further details.

c. Reinsurance Liabilities

The reinsurance liability of EUR 96.3 million (2019: EUR 98.6 million) relates to certain reinsurance treaties, arranged with a deficit account carrying forward the reinsurers' losses on an underwriting year basis.

d. Principal Assumptions

An annual review is performed on the claims experience of the Company to determine the appropriateness of the demographic assumptions used in calculating the BEL.

Notes to the Consolidated Financial Statements Cont'd



The principal assumptions underlying the calculation of the BEL at the reporting date are set out below:

Expenses: A regular investigation is performed to monitor its expense experience to determine the expenses incurred in administering and running the business across each of the entities. An allowance is made for expense inflation, considering both salary and price inflation.

Lapses: Lapse rates impact the expected remaining duration of the in-force business. Lapse risk is present across all portfolios and the Company performs an annual investigation on the appropriateness of these assumptions.

Accident & Sickness Incidence and Recovery Rates: These assumptions drive the level of expected accident and sickness claims and are key to the PPI business. Recovery rate assumptions are most relevant for the technical provisions given the short contract boundary. The Company performs an annual investigation on the appropriateness of the assumptions.

Unemployment Incidence rates and probability of returning to work: These assumptions are key to the PPI business and they drive the level of expected claims. Recovery rate assumptions are most relevant for the technical provisions given the short contract boundary. The Company performs an annual investigation on the appropriateness of the assumptions.

Mortality: This is not a material assumption for a large proportion of the balance sheet i.e. unit-linked and savings business. For MLIDAC, MAB and MAL, where there is mortality and rider risks, reinsurance is in place to reinsure a significant proportion of this exposure. This was a more material assumption for the Rothesay Life annuities reinsured to Monument Re during 2019.

Discount Rates: The discount rates used in the calculation of the Technical Provisions depend on the currency of the liabilities and the discount rate approach approved by the Board. For asset intensive business, the Company uses the Scenario Based Approach as described in the BMA's Guidance Note for Commercial Insurers and Groups Statutory Reporting Regime (dated 30th November 2016), for all other business, risk-free rates provided by the BMA are used.



Year	BMA Risk-Free		Bloomberg S	Swap Curve ¹
	EUR Spot Rate	GBP Spot Rate	EUR Spot Rate	GBP Spot Rate
1	(0.65)%	(0.10)%	(0.53)%	- %
2	(0.65)%	(0.07)%	(0.53)%	0.03%
3	(0.64)%	(0.01)%	(0.53)%	0.09%
4	(0.62)%	0.05%	(0.51)%	0.14%
5	(0.59)%	0.09%	(0.47)%	0.19%
6	(0.56)%	0.14%	(0.45)%	0.23%
7	(0.53)%	0.18%	(0.39)%	0.28%
8	(0.48)%	0.22%	(0.34)%	0.32%
9	(0.44)%	0.26%	(0.31)%	0.36%
10	(0.39)%	0.30%	(0.26)%	0.39%
20	(0.11)%	0.48%	(0.02)%	0.57%
30	(0.13)%	0.48%	(0.03)%	0.57%
40	0.03%	0.66%	(0.11)%	0.52%
50	0.47%	1.10%	(0.16)%	0.47%

In order to determine the SBA discount rates, a number of additional assumptions and management actions are required and including future spread assumptions, defaults and investment expenses. Spread assumptions reflect the additional return above the swap curve that is expected to be earned on the underlying asset portfolio.

The Company makes an allowance for defaults by adopting the default assumptions published by EIOPA² which are derived from Standard & Poor's data.

Investment expenses are set by assessing the overall investment costs within the Group. At the Group level, an investment assumption of 15 basis points per annum has been used to cover all the expected investment costs.

e. Fund for Future Appropriations

The fund for future appropriations represents all funds, the allocation of which to with-profits policyholders and shareholders has not been determined at the balance sheet date. Future bonuses of EUR 68.4 million at 31st December 2019 relate to the Company's subsidiary Nordben Life and Pension Insurance Co Limited. These bonuses are now guaranteed by the Company to Nordben and are therefore included in the BEL at 31st December 2020 rather than presented as a fund for future appropriation. The guarantee was introduced as a part of the internal reinsurance agreement between Monument Re and Nordben that was entered into in 2020.

¹ GBP Ticker: YCSW0022 Index, EUR Ticker: YCSW0045 Index

² EIOPA published default rates are provided here each month https://eiopa.europa.eu/regulation-supervision/insurance/solvency-ii-technical-information/risk-free-interest-rate-term-structures



15. Creditors Arising out of Direct Insurance and Reinsurance Operations

	31 st December 2020	31 st December 2019
	€'000	€′000
Creditors arising out of direct insurance operations		
Claims payable	16,791	16,865
Commission payable	2,449	3,468
Profit share payable	669	170
Other	1,178	918
Total	21,087	21,421
Creditors arising out of reinsurance operations		
Reinsurance balances payable	867	6,697

Commission and profit share payable, together with amounts due to policyholders fall due within three months of the period end date.

16. Other Creditors

	31 st December 2020	31 st December 2019
	€′000	€′000
Other creditors including tax and social security		
Deferred tax liability	3,684	6,286
LTIP accrual	20,936	4,200
Corporation tax payable	1,257	1,279
Other	14,611	4,583
Total	40,488	16,348

Trade and other creditors are payable at various dates in the three months after the end of the financial period in accordance with the creditors' usual and customary credit terms.



17. Commitments

During 2019, the Group made a commitment of EUR 15.0 million towards a European revolving credit facility ("RCF") fund. The fund purchases RCFs at a discount from financial institutions and the Group is at risk for its portion of any defaults on those RCFs. The Group has not been required to provide any funding, as a bank provides liquidity to the fund. The Group's maximum commitment to the fund at 31st December 2020 and 2019 was EUR 15.0 million and there have been no defaults under these facilities.

The Group leases office space in various locations where its subsidiaries and branches are located. Total estimated future payments under these leases at 31st December 2020 were EUR 2.0 million in 2021, EUR 4.7 million in 2022-2026 and EUR 4.1 million after 2026.

18. Reconciliation of Profit Before Tax to Net Cash from Operating Activities

	31 st December 2020	31 st December 2019
	€′000	€′000
Profit on ordinary activities before tax	472,962	41,438
Adjustments:		
Interest received	(25,628)	(6,127)
Shareholder realised and unrealised investment gains	(148,360)	(14,530)
Non-cash movement in technical reserves	(250,960)	408,453
Movement in deferred expenses	(535)	2,134
Deposits with ceding undertakings	215,919	144,334
Gain on acquisition	(278,414)	(21,121)
Movements in other assets/liabilities	49,870	(4,596)
Net cash from operating activities	34,854	549,985

19. Related Party Transactions

See Note 6 for disclosure of key management compensation, Note 12 for amounts owed by the parent company and Note 13 for disclosure of capital contribution by the parent company. There were no other material related party transactions during the years ended 31st December 2020 and 2019.

20. Events after the Reporting Date

Monument Re has signed agreements in respect of the following transactions below. The financial results of these transactions are not included in the Consolidated Financial Statements because they either remained subject to regulatory approval at the reporting date or were signed after the reporting date.

- On 1st April 2021, the Company completed the acquisition of a classical life retail insurance book from Allianz Benelux (Belgium).
- On 26th February 2021, the Company signed an agreement to acquire the closed-block portfolio
 of variable annuities from Athora Ireland plc, a wholly-owned subsidiary of Athora Holding Ltd.

Notes to the Consolidated Financial Statements Cont'd



This transaction remains subject to customary closing conditions, including receipt of regulatory approval.

- On 16th February 2021, following receipt of regulatory approval, the Company completed the acquisition of the Charles Taylor Group's Isle of Man life and investment operations, which include LCL International Life Assurance Company Limited (subsequently renamed Monument International Life Assurance Company Limited) and represents the core life insurance entity in the Isle of Man.
- On 22nd December 2020, the Company signed an agreement to acquire a portfolio of unit-linked policies. This transaction remains subject to customary closing conditions, including receipt of regulatory approval.

21. Approval of Consolidated Financial Statements

The Consolidated Financial Statements were approved by the Board of Directors on 31st March 2021.